

2

**The effectiveness of non-native fish removal techniques in freshwater ecosystems: a  
systematic review**

4

Trina Rytwinski<sup>1, 2\*</sup>, Jessica J. Taylor<sup>1,2</sup>, Lisa A. Donaldson<sup>1,2</sup>, J. Robert Britton<sup>3</sup>, David  
R. Browne<sup>4</sup>, Robert E. Gresswell<sup>5</sup>, Mark Lintermans<sup>6</sup>, Kent A. Prior<sup>7</sup>, Marlow G. Pellatt<sup>8</sup>,

6

Chantal Vis<sup>9</sup>, Steven J. Cooke<sup>1,2</sup>

8

<sup>1</sup>Canadian Centre for Evidence-Based Conservation and Environmental Management,  
Institute of Environmental Sciences, Carleton University, Ottawa, ON, Canada; <sup>2</sup>Fish

10

Ecology and Conservation Physiology Laboratory, Department of Biology, Carleton  
University, Ottawa, ON, Canada; <sup>3</sup>Department of Life and Environmental Sciences,

12

Faculty of Science and Technology, Bournemouth University, Poole, UK; <sup>4</sup>Canadian  
Wildlife Federation, Ottawa, ON, Canada; <sup>5</sup>US Geological Survey, Northern Rocky

14

Mountain Science Center, Bozeman, MT, USA; <sup>6</sup>Institute for Applied Ecology,  
University of Canberra, Canberra, ACT, Australia; <sup>7</sup>Parks Canada, Ecosystem

16

Restoration, Gatineau, QC, Canada; <sup>8</sup>Parks Canada, Natural Resource Conservation,  
Protected Areas Establishment and Conservation Directorate, Vancouver, BC, Canada; <sup>9</sup>

18

Parks Canada, Marine Policy Division, Protected Areas Establishment and Conservation  
Directorate, Gatineau, QC, Canada

20

\* Corresponding author: Email: [trytwinski@hotmail.com](mailto:trytwinski@hotmail.com); Phone (mobile): 613-614-8214

Word count: 12,893 (text only); 21,698 (inclusive)

## 22    **Abstract**

24    In aquatic systems, biological invasions can result in adverse ecological effects.

26    Management techniques available for non-native fish removal programs (including  
28    eradication and population size control) vary widely, but include chemicals, harvest  
30    regimes, physical removal, or biological control. For management agencies, deciding on  
32    what non-native fish removal program to use has been challenging because there is little  
34    reliable information about the relative effectiveness of these measures in controlling or  
36    eradicating non-native fish. We conducted a systematic review, including a critical  
38    appraisal of study validity, to assess the effectiveness of different non-native fish removal  
40    methods, and to identify the factors that influence the overall success rate of each type of  
42    method. We found 95 relevant studies, generating 158 data sets. The evidence base was  
44    dominated by poorly documented studies with inadequate experimental designs (76% of  
removal projects). When the management goal was non-native fish eradication, chemical  
treatments were relatively successful (antimycin 75%; rotenone 89%) compared to other  
interventions. Electrofishing and passive removal measure studies indicated successful  
eradication was possible (58% each respectively) but required intensive effort and  
multiple treatments over a number of years. Of these studies with sufficient information,  
electrofishing had the highest success for population size control (56% of data sets).

Overall, inadequate data quality and completeness severely limited our ability to make  
strong conclusions about the relationships between non-native fish abundance and  
different methods of eradication and population control, and the factors influencing the  
overall success rate of each method. Our review highlights that there is considerable  
scope for improving our evaluations of non-native fish removal methods. It is

recommended that programs should have explicitly stated objectives, better data  
46 reporting, and study designs that (when possible and appropriate) incorporate replicated  
and controlled investigations with rigorous, long-term quantitative monitoring. Future  
48 research on the effectiveness of non-native fish removal methods should focus on: (1) the  
efficacy of existing or potentially new removal measures in larger, more complex  
50 environments; (2) a broader range of removal measures in general, and (3) phenotypic  
characteristics of individual fish within a population that fail to be eradicated or  
52 controlled.

54 **Keywords:** alien invasive species, restoration, nonindigenous species, invasive species,  
invasion biology, evidence-based policy.

## Introduction

In aquatic systems, biological invasions can result in adverse ecological effects (Gozlan et al. 2009; Ricciardi and MacIsaac 2011). Invasive species threaten biodiversity (Vitousek et al. 1997; Sala et al. 2000; Koel et al. 2005) and impose considerable economic costs (Pimentel et al. 2005), placing increased demands on policy-makers, resource managers, and scientists (Simberloff et al. 2013). The introduction and spread of aquatic invasive species can occur by natural or human pathways, including: shipping networks and canals (Ruiz et al. 1997; Levine and D'Antonio 2003), escapes from aquaculture, aquaria and ornamental trade (Padilla and Williams 2004), stocking (Gozlan et al. 2010), bait bucket transfers (Ludwig and Leitch 1996), and recreational boating (Clarke Murray et al. 2011). Additionally, the secondary spread of introduced species poses considerable challenges for resource managers (Fredenberg 2002; Lintermans 2004; Vander Zanden and Olden 2008).

Options for managing non-native fish species can include no action, control and/or containment, population extirpation, and/or species eradication (Varley and Schullery 1995). Containment, such as implementing barriers, is used to prevent the spread of non-native species into novel environments (Fausch et al. 2006; Finnoff et al. 2007; Peterson et al. 2008; Britton et al. 2011a). However, where containment is not possible or has not been successful, eradication has been proposed as a valid option for managing biological invasions (Rinne and Turner 1991; Genovesi 2005). Eradication is the elimination of whole fish populations or fish species from distinct habitats or bodies of water (Gresswell 1991), and is usually aimed at new introductions that are confined to localized spatial areas (Britton et al. 2011b). Eradication approaches tend to be targeted, for example, by

90 exploiting vulnerable periods in the life cycle (Buhle et al. 2005; Syslo et al. 2013) or by  
focusing on areas of high abundance (Meronek et al. 1996). When complete eradication is  
92 infeasible or unsuccessful, control methods can be implemented to suppress the non-  
native population either through selective removal or eradication of determinate  
94 populations from lentic habitats where there is high risk of natural dispersal into lotic  
habitats (Britton and Brazier 2006).

96 The types of fish management techniques available to resource managers to  
implement fish eradication and population control programs for non-native species can  
98 vary widely. Methods include chemical treatments, harvest regimes, physical removal, or  
biological control (Meronek et al. 1996). The effectiveness of chemical treatments (e.g.,  
100 rotenone, antimycin) depends on environmental conditions (e.g., water temperature,  
depth, pH, discharge, target fish species, hydrology, substrate composition, and areas of  
102 groundwater recharge; Finlayson et al. 2000); there are also concerns of unintended  
consequences when non-target species are affected by chemical treatments (Vinson et al.  
104 2010). Harvest regimes can include intentional over-fishing (e.g., gill netting and angling)  
of target species (Paul et al. 2003; Syslo et al. 2011; Gaeta et al. 2015) or modification of  
106 angling regulations (e.g., favour overharvest of target species). Physical removal  
techniques can include traps, electrofishing, and/or netting programs, and biological  
108 controls can include the introduction of predators, intraspecific manipulation, or targeted  
pathological reactions (Davis and Britton 2015). When implementing fish management  
110 programs, risk analysis assists selection of the commensurate strategy and its likelihood  
of success (Britton et al. 2011a). The risk analysis includes identification and assessments

of hazards, including predicting the likelihood and severity of adverse effects (Koel et al. 2010; Copp et al. 2016).

The success of non-native fish management approaches can vary greatly depending on objectives, such as whether control, eradication, or containment (amongst others) was the ultimate goal of the project. As can be expected given the complexities of the natural environment, success can be difficult to quantify and some approaches can be unsuccessful despite best efforts (Simberloff et al. 2013; Rinne and Turner 1991; Meronek et al. 1996). Failure of non-native fish management techniques can occur because of a number of factors, including ineffective capture techniques (e.g., size-specific efficiencies), habitat complexity (e.g., areas of refuge and plant density) and water-body size, species-specific factors (e.g., size and habitat preferences), and physical water properties (e.g., water chemistry, temperature, and water depth; Britton et al. 2011*b*). Determining the outcomes of management interventions, especially when restoration of freshwater ecosystems is a goal (e.g., to eradicate non-native target fish species from a specific waterbody or return the waterbody to its pre-invasion state), requires long-term evaluation and assessment in relation to meeting the objectives (Rinne and Turner 1991; Meronek et al. 1996; Britton and Brazier 2006). Post-program evaluation and assessment is required not only to determine the effectiveness of techniques but also to explore the cost-effectiveness and cost/benefit of each strategy.

There have been a number of traditional reviews conducted on the efficacy of fish management measures (e.g., Corfield et al. 2007; Ayres and Clunie 2010; Halfyard 2010; Kolar et al. 2010; Britton et al. 2011*b*). Some reviews have primarily focused on removal of ‘undesirable’ (and not necessarily non-native) fish species (e.g., Schuytema 1977;

Meronek et al. 1996; Wydoski and Wiley 1999), a particular type of management  
136 intervention (e.g., chemicals: Lennon 1970; Rinne and Turner 1991; Rowe 2001; Rayner  
and Creese 2006; Clearwater et al. 2008), or on interventions for a particular management  
138 objective i.e., prevention or containment of non-native fish (e.g., Elkins et al. 2009;  
Sorensen 2015). While these reviews are valuable and may be reliable, they are also  
140 susceptible to a range of biases that can reduce their reliability (Petticrew and Roberts  
2008). Here, we use a ‘systematic review’ approach (Pullin and Stewart 2006) to evaluate  
142 the existing literature base to assess the effectiveness of different non-native fish  
eradication and population control methods. For the purpose of this review we  
144 collectively refer to these methods as “removal measures”. What sets apart systematic  
reviews from most traditional reviews in the field of applied ecology is that systematic  
146 reviews provide a rigorous, objective, and transparent methodology to assess the impacts  
of human activity and effectiveness of policy and management interventions (Roberts et  
148 al. 2006; O’Leary et al. 2016; Cooke et al. 2017; CEE 2018).

Specifically, the objective of the systematic review was to evaluate the existing  
150 literature base to assess the effectiveness of different non-native fish removal methods,  
and to identify the factors that influence the overall success rate of each type of method,  
152 in order to better inform management agencies who routinely have to decide when, where  
and how non-native fish eradication programs should be implemented. The review also  
154 aimed to identify knowledge gaps and suggest areas for new research.

## Approach

### 156 Search strategy and study selection

158 The search strategy for this review was structured according to the collaboration for  
 environmental evidence's guidelines (CEE 2013) and followed that published in the  
 protocol (Donaldson and Cooke 2016), with changes stated in Text S1. The search  
 160 strategy was developed to include a variety of article types, including primary literature  
 in peer-reviewed journals and grey literature (e.g., theses, government papers,  
 162 organisation reports, and consultant reports, etc.) and used 5 online publication databases  
 [(1) Waves (now the Federal Science Library), (2) ProQuest Dissertations & Theses  
 164 Global, (3) Science.gov, (4) ISI Web of Science Core Collection, and (5) Scopus; Nov  
 2016], and the search engine Google scholar (first 500 hits; Dec 2016). Whenever  
 166 possible, the following search string was applied throughout the searches (in Web of  
 Science format): [(Fish\*) AND (Invasive\$ OR "Non Native\$" OR NonNative\$ OR  
 168 Alien\$ OR Exotic\$ OR introduced OR "non indigenous" OR Nonindigenous OR IAS OR  
 "Invasive species" OR "Alien invasive\$") AND ("Fresh water" OR Freshwater OR  
 170 Stream\$ OR Water\$ OR River\$ OR Lake\$ OR Reservoir\$ OR Pond\$) AND (Hydraulic  
 OR Screen\* OR Weir\$ OR Net OR Nets OR Netting OR Gill OR Trammel OR Hoop OR  
 172 Trap OR Cast OR Lift OR Sein\* OR Trawl\* OR Electrofish\* OR Electric OR Cull OR  
 Piscicide\$ OR Rotenone OR Antimycin OR Fintrol OR Explosive\$ OR Primacord OR  
 174 Biocide OR Angl\* OR Trotline\$ OR "Rod and reel" OR "Limb lin\*" OR Limblin\* OR  
 "De water\*" OR Dewater\* OR "Drawn down" OR Drawndown OR Pump\*) AND  
 176 (Restor\* OR Rehabilitat\* OR Remov\* OR Eradicat\* OR Control\* OR Suppress\* OR  
 Reduc\* OR Renovat\* OR Exclusion OR Exclud\*)]. Full details of the search strings used



and the number of articles found from each source are provided in Text S2. English search terms were used to conduct all searches in all databases and search engines. No date, language, or document type restrictions were applied during the searches.

We also searched for relevant information on 28 specialist organization websites (see Text S3 for list of websites) in February 2017 using the abbreviated search terms [i.e., search strings (1) fish AND eradication; (2) invasive AND eradication; (3) introduced AND eradication]. Page data from the first 20 search results for each search string were extracted (i.e., 60 hits per website), screened for relevance, and searched for links or references to relevant publications, data and grey literature. Potentially useful documents that had not already been found using publication databases or search engines were recorded.

In addition, reference sections of accepted articles and 60 relevant reviews (see Table S1 for a list of reviews) were hand searched to evaluate relevant articles that were not found using the search strategy. Stakeholders and advisory team members were consulted for insight and advice for new sources of information (i.e., Parks Canada, Canadian Wildlife Federation, United States Geological Survey, and British and Australian academics). We also issued a call for evidence to target sources of grey literature through presentations at meetings and conferences (e.g., Ontario Biodiversity Summit, Fisheries and Oceans Canada headquarters, American Fisheries Society – Ontario Chapter Annual Meetings), relevant list serves (e.g., Canadian Conference for Fisheries Research, American Fisheries Society), and social media (e.g., Twitter, Facebook) and email, to alert the community of this systematic review and to reach out to

area experts for further recommendations and for provision of relevant unpublished material (summer of 2016 & February 2017).

## **Article screening and study inclusion criteria**

Articles found by searches in databases and search engines were screened in two distinct stages: (1) title and abstract, and (2) full text. Articles or datasets found by other means than database or search engine searches (i.e., specialist website or other literature searches) were entered at the second stage of this screening process (i.e., full text). Prior to screening the full set of results at each stage, consistency checks of reviewers were undertaken on a subset of articles and discrepancies discussed (see Text S4A for further details). A list of all articles excluded on the basis of full-text assessment is provided in Table S2, together with the reasons for exclusion.

Each study had to pass each of the following criteria in order to be included:

### **1. Relevant subjects**

The relevant subjects of this review were non-native freshwater fish. We did not consider articles that implemented a management technique with the goal of eradicating all fish species, including native species, or when targets were only identified as 'undesirable', 'trash', or 'pan' fish species. The focus on non-native freshwater fish for this systematic review primarily stemmed from its identification as a priority for the Parks Canada Agency (stakeholders), a federal government agency in Canada mandated with protecting the natural and cultural heritage of sites (i.e., national parks and reserves, national marine conservation areas and national historic sites). The maintenance and restoration of ecological integrity represent core principles of Parks Canada such that they employ biologists and restoration specialists tasked with engaging in activities such as fish

eradication and population control of non-native species. We acknowledge that articles reporting information on removal measure efficacy for non-native fish species may also contain relevant information in certain contexts; however, they do not directly address our main research question. We also only considered wild or stocked systems, excluding articles related to management in aquaculture, hatcheries, and nurseries. Note, we excluded articles on sea lamprey (*Petromyzon marinus*) from the review for a number of reasons: (1) there are extensive multi-national control programs ongoing (e.g., the Laurentian Great Lakes) that are not rivaled for any other freshwater fish species (reviewed in Siefkes 2017); (2) the amount of money that has been applied to their control is not comparable to other species thus far, and (3) their taxonomy (as agnathans – one of the few freshwater jawless fishes) and ecology (i.e., parasitic life style) is such that it makes it difficult to compare to other fish species. In this regard, our search terms were not developed to capture literature on lamprey specifically.

## **2. Relevant types of interventions**

The intervention refers to a fish eradication or population control method. Measures could include (but not limited to) one or more of: (1) chemical treatment; (2) harvest regimes (i.e., intentional over-fishing of target species, or modification of angling regulations); (3) physical removal; (4) biological control [e.g., introduction of predators, intraspecific manipulation (i.e., adding competitor species), sterilization (i.e., chemical or genetic manipulation), or targeted pathological reactions]; (5) environmental (e.g., lowering water level); (6) other (e.g., explosives), or (7) any combination of the above methods. This review focused only on measures aimed at eradication or population control of non-native fish. We excluded articles that implemented measures to prevent the

introduction of a non-native fish species or to contain the spread of non-natives (e.g., barrier screens, behavioural avoidance measures i.e., use of food/competitor/predatory odors or chemosensory cues, lights). Furthermore, we excluded articles that only presented preliminary test findings of a larger project or a stepping-stone project that was used to determine whether a management technique or product could be used as a removal measure in the field. For example, Schill et al. (2016) suggested a potential alternative to manual or piscicide fish removal in the use of the Trojan Y Chromosome (TYC) program in which hatchery-produced genetically YY male fish would be regularly released into an undesired population over time, skewing the population towards 100% males, theoretically resulting in wild population extirpation. However, this was just a preliminary study in the development of TYC technology and did not evaluate the method as an eradication technique. These types of excluded articles could also include, for example, laboratory studies determining the toxicity level requirements (i.e., exposure concentrations to chemicals) and/or environmental variables that may affect eradication technique performance (e.g., Marking et al. 1983).

### **3. Relevant types of comparators/study designs**

This review compared outcomes based on articles that used Before-After (BA), Control-Impact (CI), or a combination of these comparisons Before-After-Control-Impact (BACI) and randomized controlled trial (RCT) study designs. Relevant comparators included: (1) similar sections of the same waterbody with no intervention (i.e., upstream condition); (2) separate but similar waterbodies with no intervention (i.e., waterbodies with non-native fish present but have not had any fish management projects conducted in them); (3) before intervention data within the same waterbody, or (4) an alternative intervention

type conducted on the same or different waterbodies. Theoretical studies (e.g., individual-based models or population viability analysis), review papers and policy discussions were excluded.

#### 4. Relevant types of outcomes

The outcome of interest consisted of qualitative and quantitative information on the measured effect of treatment. Measured effect of treatment generally needed to indicate some change in abundance of the target species relative to before treatment or control.

We used a broad definition of abundance to include population size (or relative size), population density (or relative density), number of fish removed (with no estimate of population size/density), removal efficiency, catch per unit effort (CPUE), biomass (e.g., total weight of fish removed), and species presence or absence from an area or management unit (as an index of high vs. low abundance for population control, or the success/failure of an eradication attempt).

Additionally, only full text articles written in English or French were included.

#### Critical Appraisal

All articles that had passed full-text screening were critically appraised to assess whether the evidence was valid for answering our review question. This critical appraisal process was used to assess the absolute and relative importance of different sources of bias and data validity elements (e.g., temporal and spatial replication). Here and throughout this review, we refer this assessment of susceptibility to bias, as study validity. This critical appraisal was based on the entire evidence found on an individual removal *study*, not on individual articles. In these situations, we cite the article (i.e., primary study source) with the most comprehensive information (or in some cases, the most recent publication) and

identify supportive articles as supplementary articles (see Table S3 for a list of supplementary articles and Text S4B for further details of critical appraisal). If a study contained more than one project (i.e. differed with respect to one or more components of critical appraisal; see Table 1), each project received an individual validity rating and was labelled in the data extraction table with letters (e.g., Ertel et al. 2017 “A/B/C/D”).

Critical appraisal was conducted using a predefined framework developed to: (1) assess the risk of bias across a range of variables for each study (see Table 1), and (2) assign each project with a critical appraisal category based on these variables. The framework was based on an evaluation of the following criteria: study design (BACI, BA, CI), temporal and spatial replication (see Text S4C for definitions of pre-, during- and post-removal periods), measured outcome (quantitative, quantitative approximation, semi-quantitative, or qualitative), intervention application coverage (appropriateness of intervention based on species/system), control matching (how well matched the intervention and comparator sites were in terms of habitat type), and confounding factors (environmental or other factors that differ between intervention and comparator sites).

Each criterion was scored at a ‘high’, ‘medium’, ‘low’, or ‘very low’ level based on the framework outlined in Table 1. The project was given an overall ‘very low’ validity if it scored very low for replication. The study was given an overall ‘low’ validity if it scored low for one or more of the criteria. If the project did not score low for any of the criteria, it was assigned an overall ‘medium’ validity. If the study scored only high for all of the criteria, it was assigned an overall ‘high’ validity (see Table S4 for assessment for the individual studies).

## 314     **Data extraction strategy**

316     Data on potential effect modifiers and other metadata were extracted from the included  
318     primary study source or their supplementary articles whenever available. Data extracted  
320     included: study location (e.g., country, longitude, latitude, waterbody name), and species  
322     information, the applied intervention(s) and its frequency, the outcomes, the methodology  
324     and other potentially confounding factors that were identified as possible reasons for  
326     heterogeneity (i.e., waterbody type, area, depth, open or closed waterbody system, time  
since invasion, seasonality of intervention application(s), presence of containment  
measures prior to or during study (e.g., barrier screens), study design, duration of  
outcome sampling). We also gathered general study summary information, i.e., brief  
statement of study objective, categorized goal of the applied intervention(s) as stated by  
authors, and summarized results (Table S5). See Text S4A for details of data extraction  
consistency checks.

328     The data extraction form was piloted on a representative sample of studies, to  
330     represent the range of available studies. At this stage, it became apparent that there was a  
332     lack of studies reporting useful quantitative data for both the intervention group and the  
334     comparator group. For example, it was common for studies to only have qualitative  
336     information for the outcome measure prior to intervention (i.e., presence of a non-native  
fish species) and then have a quantitative value after intervention (i.e., number of fish  
killed). This precluded our ability to conduct formal synthesis of quantitative outcomes  
across studies, i.e. meta-analysis. Therefore, regarding the assessment of intervention  
effectiveness, each study (or data set within a study) was given an effectiveness rating by  
the reviewer (Table 2). These ratings were based on: (1) a comparison of quantitative data

from the comparator group and the intervention group (when possible); or (2) author's  
 338 conclusions on the success/failure of the intervention(s) for the stated goal (Table 2). If  
 neither quantitative data, nor the author's conclusions on the success of the  
 340 intervention(s) were provided, the effectiveness rating was classed as undetermined. This  
 effectiveness rating was the basis for the intervention effectiveness variable used for  
 342 narrative synthesis.

## 344 **Findings**

### **Review descriptive statistics**

#### 346 *Literature searches and screening*

Fig. 1 shows the step-by-step results from the search and screening process. Our literature  
 348 search from the five scientific databases and Google Scholar yielded 2,561 unique  
 records after duplicate removal. After full-text screening, 56 relevant articles met our  
 350 inclusion criteria from the publication databases and search engine. Another 60 relevant  
 articles were included after full-text screening from specialist websites, bibliographies of  
 352 relevant reviews, and other searches. A further 24 articles were found from searching  
 included article bibliographies, resulting in 140 articles that underwent data extraction  
 354 and study validity assessment (Fig. 1). After exclusions and combining overlapping  
 articles, 95 'studies' were included in the review synthesis (see Table A1 and Table S3  
 356 for a list of the included primary study sources). These 95 studies generated 158 data sets  
 (i.e., studies could have >1 datasets if they targeted more than 1 non-native species,  
 358 and/or evaluated different removal measures in different waterbodies).

#### 360 *Sources of articles used for data extraction and validity assessment*



The following descriptions are based on the primary (or only) source of the study information (i.e., the most comprehensive source, in cases where supplementary articles were identified).

Fifty-six of the primary articles reported on research that was directly or indirectly related to removal of at least one non-native freshwater fish species and were published in peer-reviewed journals. Twenty-five are better described as monitoring or project reports from government or consultant groups. The remaining 14 articles were in the form of conference proceedings (6), theses (3), newsletters (2), a book chapter (1), a website (1), and a conference presentation (1).

Primary articles were published from 1939 to 2017. Only 10 of the 95 articles were published before 1990. Years of publications were distributed fairly evenly over the period of 1980–2004, after which an increase in the number of articles can be seen over the more recent years (2005–2017) (see Fig. 2).

### ***Study validity assessment***

Validity assessments were conducted for individual removal projects, of which there were 106 identified from the 95 studies (see Table S4). For the majority of the projects, we found the validity of the available evidence to have very low (22 of 106 projects) or low (58 projects) study validity (very high or high susceptibility to bias). Only 1 project was classified as having high study validity (Closs et al. 2001). In the remaining 25 projects, we classified the susceptibility to bias as medium (see Table 3). Projects were assessed as having very low study validity when there was only 1 before or after year assessment period and that period was >5 years either prior to or following intervention,

or there was insufficient information on the before or after assessment period i.e., no pre-intervention dates were provided. The majority of projects classified as having low study validity had at least one qualitative outcome measure, lacked sufficient information on the application coverage of the intervention, and/or had low spatial/temporal replication (i.e., 1 BA or CI replicate) (Table 3). Projects of medium susceptibility to bias were assessed as such primarily because they used a BA, CI, or incomplete BACI design [i.e., data is missing for certain components of the design (e.g., missing before data for control sites), preventing the data from quantitative analysis using the full BACI design], had moderate spatial/temporal replication, and/or used quantitative approximations for both intervention group and comparator outcome measures (Table 3).

Based on our study validity assessments, the quality of the available evidence seems to have improved during the late 1980's; however, the proportion of the lower quality studies in a given time period has stayed relatively similar since then (Fig. 3).

## **Narrative synthesis**

### ***Study descriptions***

***Project goal.*** – Nearly half of the data sets included in this review had a goal of non-native fish eradication (77 of 158 data sets). Control of non-native fish population size (i.e., a reduction in abundance, density, and biomass) was the goal of 69 of the data sets (44%). For 12 data sets (8%) either eradication or population control was stated as the goal of the project, or it was unclear whether complete eradication was the actual goal since partial removal was considered to be a beneficial outcome. In 55 of the data sets, a change in species composition (i.e., a shift from non-native to native fish species, or an

increase in native species abundance) was also identified as a goal of the project.

408 Furthermore, in 2 data sets, a change in target species size was stated as a goal in addition  
to the suppression of non-native fish population size. For the purposes of this review, we  
410 only focus our synthesis on information related to non-native fish eradication or  
population control i.e., we do not summarize information on population structure (e.g.,  
412 length, age, weight) or composition.

414 **Geographical location.** – Most of the studies in this review were performed in North  
America (62% of data sets) – more than 80% of which were in the United States of  
416 America (USA) –, with some carried out in Oceania (26%), Europe (11%), and Africa  
(1%) (Fig. 4). When considering all studies across North America, there was nearly a  
418 50/50 split between eradication and control goal-oriented projects. However, when  
isolating Canadian from American projects, we found that the goal of most projects in  
420 Canada was non-native fish eradication (73% of datasets), whereas, the focus was slightly  
more on population control in the USA (54% of datasets) (Fig. 4). Within Europe, the  
422 most frequently reported project goal was population control (58% of datasets); whereas,  
eradication was most commonly stated as the goal of projects in Oceania (69% of  
424 datasets).

**Population.** – Studies targeted 42 non-native fish species from 30 genera for removal.  
426 The most common targeted non-native fish were brook trout (*Salvelinus fontinalis*; 19  
studies, 29 data sets), rainbow trout (*Oncorhynchus mykiss*; 13 studies, 22 data sets),  
428 common or koi carp (*Cyprinus carpio*; 13 studies, 18 data sets), smallmouth bass  
(*Micropterus dolomieu*; 7 studies, 8 data sets), northern pike (*Esox lucius*; 6 studies, 9

data sets), brown trout (*Salmo trutta*; 6 studies, 7 data sets), and European perch (*Perca fluviatilis*; 6 studies, 6 data sets). Less than 19% of studies targeted more than 1 non-native fish species for removal. The majority of studies implementing a removal measure were conducted within lakes/ponds (43% of studies), and rivers/streams/creeks (42%), with a few in reservoirs (11%), wetlands (3%), and canals (1%).

In the USA, studies targeted 24 non-native fish species from 17 genera, the most common being rainbow and brook trout, and common carp (Table S6). Seven non-native fish species were targeted for removal in Canada; the most frequently targeted were brook trout (Table S6). Eight non-native fish species were targeted for removal in Europe, the most common being the topmouth gudgeon (*Pseudorasbora parva*) (Table S7). In Australia and New Zealand, 9 and 5 non-native fish species were targeted respectively, with the majority of species including common carp, European perch, and goldfish (*Carrasius auratus*) (Table S7).

**Intervention.** – The vast majority of studies implemented one main intervention to either eradicate or control population size of a non-native fish species (70% of data sets; Fig. 5).

Of the studies that used one main intervention, the most commonly used removal techniques included measures categorized as either physical (53% of data sets) or chemical (38%). Studies that only used harvest, environmental, or biological type measures were used less frequently (6%, 2% and 1%, respectively). Physical and chemical measures were most frequently combined with another measure (55% and 20% of data sets, respectively) either simultaneously or consecutively than other removal measure categories.

Of the studies that implemented physical removal measures (either alone or in  
 454 combination with another measure), the majority used electrofishing by boat or back-  
 pack, or passive removal measures including hoop-, gill-, or fyke-nets, or traps (Table 4).  
 456 The majority of studies used chemical treatments for removal using rotenone, followed  
 by antimycin (trade name, Fintrol®) (Table 4). Only two types of harvest measures were  
 458 used and with the same frequency (i.e., angling and a combination of passive and active  
 netting; Table 4). For biological control measures, predator introduction was the only  
 460 measure utilized. Six studies used an environmental measure in the form of lake  
 dewatering, either alone (2 data sets) or in combination with another measure (5 data  
 462 sets). Only one study used an alternative form of removal through the use of explosives,  
 and only in combination with other measures (Table 4).

464 Just over 46% of data sets that implemented a removal measure, also included  
 containment measures (i.e., pre-existing measures before start of study, implemented  
 466 during study period, or natural barriers) to prevent/reduce the spread of non-native(s). For  
 studies that reported accurate information on the time since invasion (i.e., date of  
 468 discovery of a non-native in the study waterbody to the start of the removal program;  
 59% of data sets), 12% initiated removal attempts within the first year of discovery.

470  
***Study design and comparator.*** – The availability of outcome data from different  
 472 assessment periods of each of the included removal studies is shown in Fig. S1-S3, along  
 with study validity assessments. Of the 158 data sets, 136 used – in a broad sense – a BA  
 474 design. In 73 of these data sets, studies reported data collected before and during the  
 intervention, but not afterwards (BD designs); in nearly 44% of these BD data sets, the

actual before date period was either not stated or data were collected more than 5 years prior to the start of the intervention (deficient BA comparison). In 63 other BA data sets, outcome data were reported before, during and after intervention (BDA designs); 14% of these BDA had a deficient BA comparison. Another 17 of 158 data sets used a BACI design; 12 of which did not report outcome data after the intervention (BDCI design) and 5 which did report after data (BDACI design). The remaining 5 data sets (3 articles) in the review employed a CI design (Control-Impact).

For designs that incorporated control sites (i.e., CI and BACI designs), most data sets used control sites in the form of the up- or down-stream condition within the same waterbody as the impact site(s) with the applied intervention (77% of CI and BACI data sets). For the remaining CI and BACI data sets, control sites were different waterbodies with no intervention (i.e., waterbodies with non-native fish present but had not had any fish management projects conducted in them).

For study designs that reported before intervention data, the majority collected outcome data  $\leq 1$  year prior to implementing a removal measure (81% of BA and BACI design data sets). The available outcome data for the before period ranged from 1 to 11 years (Fig. S1-S3). For designs that collected ‘true’ after intervention outcome data, 49% of data sets only did so  $\leq 1$  year after the intervention was applied. The available outcome data for the ‘true’ after period ranged from 1 to 19 years (Fig. S1-S3). In all cases of the CI designs, comparisons were made during the intervention periods i.e., there were no ‘true’ after monitoring periods.

The number of control sites used in CI and BACI designs ranged from 1 to 4; 55% of data sets only used 1 control site. Although the number of impact sites used in these studies had a greater range (1-13) most (55% of data sets) only used 1 impact site.

**Outcomes.** – The outcomes that we extracted from studies were dominated by semi-quantitative observations (53% of data sets), whereby the outcome measure for the comparator group was the presence of a non-native fish (a qualitative measure), and the outcome measure of the intervention group was some form of a quantitative abundance measure [e.g., the number of fish killed, abundance (or density), catch per unit effort (CPUE), biomass]. For studies that collected quantitative outcome measures (39% of data sets), nearly 43% of these reported more than one outcome measure indicating some change in ‘abundance’ of target species with the intervention group relative to the comparator group. The three most commonly reported outcome measures were: (1) the number of fish killed (88 cases); (2) an estimate of population size (48 cases); and (3) CPUE (32 cases). Relatively few studies reported outcomes in the form of abundance (or density) (11 cases), percent removal efficiency (10 cases), or biomass (e.g., total weight of fish removed/recovered) (5 cases). Qualitative observations were made in 9% of data sets.

## **Evidence of effectiveness**

### ***Chemical treatment for eradication***

Nearly 26% of all data sets used a fish toxicant alone for eradication attempts on non-native fish (i.e., no other main interventions were used). The two toxicants used were

antimycin A (Fintrol®) (6 articles, 9 data sets) and rotenone (23 articles, 32 data sets), both of which are considered general-use piscicides (i.e., toxic to all fish). Study validities for effective antimycin data sets of eradication were distributed fairly evenly over the very low, low, and medium assessments; whereas, the frequency of low validity studies was higher than either the very low or medium assessments for effective rotenone data sets (Fig. 6a and b).

**Antimycin.** – Antimycin was reported effective in eradicating a non-native fish in 75% of data sets (Fig. 6a). Geographically, studies implementing antimycin alone were located in a few US Rocky Mountain and Southwest states, and a single study in eastern Canada conducted in the mid 1970s. Two studies applied the toxicant in lakes (Hooper and Gilbert 1978; Baker et al. 2010); whereas, all others were implemented in perennial creeks. Only a single study with 2 data sets used a BACI study design for evaluations of antimycin (Marks et al. 2010); all others employed a BA study design. The number of applications of antimycin varied from 1 to 3, with 78% of the antimycin data sets applying more than 1 application, and over varying times of the year. The number of ‘true’ post-monitoring years (not including the last during intervention year) ranged from 0 to 3 years after the last (or only) application of antimycin, most were  $\leq 1$  year after treatment (56% of antimycin data sets). One study (Meffe 1983) was unsuccessful in eradicating a non-native fish from a shallow spring after a single antimycin treatment. See Table S8 for summary characteristics and results of studies implementing antimycin alone for eradication of a non-native fish species.



**Rotenone.** – Rotenone was reported effective in eradicating a non-native fish in 89% of data sets (Fig. 6b). Rotenone was more widely and commonly used internationally than antimycin. The majority of rotenone treatments occurred in lakes (41 % of rotenone data sets), followed by ponds (25%), creeks (19%), rivers (6%), reservoirs (6%), and lagoons (3%). When looking at national trends, the number of successful eradications was greater than unsuccessful eradication attempts in all countries except Canada, where there was an equal number of each. For the countries that most commonly used rotenone, the percentage of effective eradication attempts with rotenone use was greater for USA than for Australia (87% vs. 44%, respectively). In one study, the eradication attempt was rated as partly effective since the rotenone did result in eradication in all 7 streams treated; however, the non-native later re-established in one creek and the lower reaches of another, as a result of a suspected deliberate re-introduction by anglers (Lintermans and Raadik 2003). Additionally, the eradication effectiveness was classified undetermined for one data set in another study (i.e., *Carrasius auratus*, Hall 1988), where two non-native fish species were targeted for complete eradication but post-treatment results were only presented for one of the two species.

There did not appear to be any patterns between rotenone effectiveness and the number or seasonality of application(s), species, or water-body type. Furthermore, there were no discernible patterns between rotenone effectiveness and the presence of containment measures (e.g., barrier screens), either implemented prior to or during the study, or those that occurred naturally (e.g., waterfall), or outcome category. All studies using rotenone employed a BA study design. Rotenone was applied most often only once to a waterbody (75% of data sets), but up to two times; however, for two studies,

insufficient details were provided on the number of applications (Swanson 1971; Beamesderfer 2000). Although rotenone treatment was carried out at all times of the year, fall was the most common season for application for studies both in the northern and southern hemisphere (49% of reported applications). The number of ‘true’ post-treatment sampling years ranged from 0 to 19 years after the last (or only) application of rotenone, but the majority were conducted for  $\leq 1$  year after treatment (59% of data sets). Information on area or length of the waterbody treated was often not reported in these studies, limiting the assessment of the impact of this variable on rotenone effectiveness. See Table S9 for summary characteristics and results of studies implementing rotenone alone for eradication of a non-native fish species.

***Chemical treatment for population size control.*** – Only three data sets from 2 studies implemented a chemical intervention alone to evaluate the efficacy of population size control of a target non-native fish (Fig. 6c and d). One study targeting Eurasian ruffe (*Gymnocephalus cernuus*) treated two rivers in Minnesota, USA, with TFM (3-trifluoromethyl-4-nitrophenol), a taxon-specific chemical used for control of sea lamprey (Boogaard et al. 1996). Comparison of pre-treatment and post-treatment CPUEs indicated that the ruffe population was reduced by 97% (Brule River) and 54% (Amnicon River) with the use of a single application of TFM. In both instances, post-treatment monitoring was short term (i.e., Brule River: ~ 2 weeks and again 2 months after treatment; Amnicon River: 5 days after treatment) and study validities were classified as low because of small temporal repetition. In another study, Beamesderfer (2000) presented case studies, one of which was not previously published that described – in very little detail – the chemical

treatment of the Tenmile Lakes system in Oregon in 1968 with rotenone for bluegill  
 590 (*Lepomis macrochirus*). Although it was reported that treatment had initially been  
 effective, 19 years of post-treatment monitoring showed bluegill quickly repopulated  
 592 (Beamesderfer 2000). Despite the long-term post-treatment monitoring, study validity  
 was classified very low because of the limited information reported in the study.

### ***Physical removal for eradication***

596 Of the included data sets, 15% implemented a single physical removal measure, not in  
 combination with any other main interventions, for eradication of a non-native fish. Two  
 598 general categories of physical removal measures, electrofishing (7 studies, 12 data sets),  
 and passive netting or trapping (6 studies, 12 data sets), were used. In general, the  
 600 distribution of study validities across effectiveness ratings were similar between  
 eradication attempts using electrofishing and passive netting/trapping measures (Fig. 6e  
 602 and f). The majority of studies, whether reporting effective and ineffective eradications,  
 were assessed as having low study validities.

604 ***Electrofishing.*** – Electrofishing was reported effective in eradicating a non-native fish in  
 606 58% of data sets (Fig. 6e). All studies applying electrofishing alone in an attempt to  
 eradicate a non-native fish species did so using backpack electrofishers. There were no  
 608 geographical differences in reported effectiveness between regions; most of these studies  
 were conducted in the USA (83% of data sets).

610 Successful eradications used a greater number of treatments to a waterbody (mean:  
 10.9  $\pm$  2.57 SD) than unsuccessful eradication attempts (4.0  $\pm$  2.34) (t-test:  $t=2.15$ ,  $df$

=10,  $p=0.057$ ). It should be noted that information on the number of times a waterbody was treated with electrofishing was not always clearly reported, but the approximate total number of times a waterbody was treated over the course of the intervention period (or treated until the non-native fish species was no longer captured) varied widely from 3 to 24. Effective eradications were monitored from 1 to 3 years after the last treatment or until fish were no longer captured. Unsuccessful eradication attempts were those that: (1) were investigating the effectiveness of electrofishing for either eradication or suppression of non-natives, or (2) it was unclear whether complete eradication was the actual goal since partial removal was considered to be a beneficial outcome.

There were no apparent patterns between electrofishing effectiveness and the number of during treatment years, the presence of a containment measure(s), or outcome category. Furthermore, all electrofishing evaluations were conducted in small lotic systems; only a single study occurred on a relatively larger river (Pacas and Taylor 2015). In all cases, non-native targets were trout species, the majority of which were brook trout (75% of data sets). Four data sets from two studies used a BACI study design for evaluations of electrofishing (Thompson and Rahel 1996; Kulp and Moore 2000); all others employed a BA study design. In all studies, electrofishing was applied for more than 1 year (range: 2-8 years). Table S10 for summary characteristics and results of studies implementing electrofishing alone for eradication of a non-native fish species.

***Passive netting/trapping.*** – The frequency of data sets reporting successful eradication of a non-native fish species using passive netting/trapping was similar as for electrofishing (i.e., 58% of data sets each) (Fig. 6f). All but one study using passive removal measures

alone in an attempt to eradicate a non-native fish species used monofilament gill nets  
636 with varying mesh sizes (i.e., 10-100-mm). Lozano-Vilano et al. (2006) was the only  
study that used standard minnow traps to target spotted jewelfish (*Hemichromis guttatus*)  
638 in Mexico. There were no differences in reported effectiveness among regions. Fifty  
percent of the data sets were from a single study (Knapp et al. 2007) which targeted non-  
640 native trout (*Oncorhynchus* sp., *Salvelinus* sp.) for removal from a series of mountain  
lakes in California, USA. Other studies were conducted in alpine lakes in Alberta  
642 Canada, Washington, USA, and another in California. Two other removal studies were  
from a lake complex in Waikato, New Zealand and a pond in Coahuila Mexico.

644 There did not appear to be any patterns associated with reported factors and  
eradication effectiveness using passive measures. Most passive netting/trapping studies  
646 have been conducted in relatively small [i.e., <90000 m<sup>2</sup> (or 9 ha)], shallow [i.e., ≤11 m]  
lentic systems. All studies employed a BA study design, and the passive netting/trapping  
648 measure was applied for more than 1 year (range: 2-6 years). In most eradication attempts  
using passive removal measures, intensive, continuous netting was conducted throughout  
650 the year (75% of data sets). For the studies that did not conduct continuous  
netting/trapping, the number of removal treatments was 2 (Neilson et al. 2004) and 17  
652 times (Lozano-Vilano et al. 2006) with vague information reported in another (i.e.,  
Hoffman et al. 2004: “gill nets were placed in the lake from one to three days, once to  
654 several times a field season”). Post-treatment sampling ranged from 0 to 5 years after the  
last treatment or until fish were no longer captured. Despite the variability in the number  
656 of during and after treatment years, and the removal effort used for removals, there were  
no obvious patterns between these variables and the effectiveness of passive removal

measures. Furthermore, containment measures were present in only 3 data sets, all in the form of natural barriers (Cony Lake: Knapp et al. 2007; Maul Lake: Knapp and Matthews 1998). All outcome categories were semi-quantitative with the exception of two studies that reported quantitative approximations (Parker et al. 2001) and quantitative (Neilson et al. 2004) outcome information for comparator and intervention groups. See Table S11 for summary characteristics and results of studies implementing passive netting/trapping alone for eradication of a non-native fish species.

### ***Physical removal for population size control***

Nearly 28% of data sets implemented a single physical removal measure for population size control of a non-native fish. Three general categories of physical removal measures were used: (1) electrofishing (15 studies, 34 data sets); (2) passive netting (4 studies, 4 data sets), and (3) active netting (3 studies, 6 data sets). Study validities for effective electrofishing data sets for population control were mostly very low or low assessments; however, there were a number of medium study validity assessments across effectiveness ratings for electrofishing (Fig. 6g). All active netting data sets, and 50% of the passive netting data sets, were assessed as low study validity (Fig. 6h and i).

***Electrofishing.*** – Electrofishing was reported to be effective in reducing population size of a non-native fish in 56% of data sets (Fig. 6g). Studies using electrofishing alone in attempting to control non-native fish population size used either boat or back-pack electrofishing equipment (41% and 56% of data sets, respectively). All but three studies were conducted in the USA.

No discernible patterns were found between population control effectiveness and factors that could cause variation. Evaluations were conducted in mostly lotic systems such as rivers (53% of data sets) and creeks/streams (41%), and one study each in a weir (Thuesen et al. 2011) and a canal (Smith et al. 1996). A variety of non-native species were targeted for population control using electrofishing (14 species); the most common being trout species (i.e., rainbow and brook trout with 21% of data sets each). Similarly, a variety of study designs were used for evaluations of electrofishing, the most frequent design being BA (65% of data sets). Two studies (7 data sets) used a BACI design (Thompson and Rahel 1996; Propst et al. 2015), and three studies (5 data sets) used a CI design (Coggins 2008; Firehammer et al. 2009).

Unlike eradication-oriented studies, we did not observe a positive relationship between the number of effective data sets and the number of electrofishing treatments in population control studies. Furthermore, for all studies but one, there were no post-treatment sampling, meaning that there were always fish captured/ removed from each electrofishing treatment and/or that a different main intervention was never used at a later period to evaluate the effectiveness of electrofishing treatments in reducing population size of the target species. In the single study that did include after treatment monitoring, Meyer et al. (2006) returned to compare abundance and population dynamics of brook trout present after 3 years after treatment to the population in the treatment years.

There were three studies (5 data sets) that investigated the effectiveness of electrofishing for both eradication or population control, or that had unclear objective statements. As previously noted, when eradication was considered as the primary goal in these studies, all were found to be ineffective (see Table S10). However, when population

control was considered, two of these same studies (4 data sets) were found to be effective in reducing populations size (Thompson and Rahel 1996; Caudron and Champigneulle 2011); only one study was found to be ineffective for both eradication and population control (i.e., Meyer et al. 2006).

There were a number of electrofishing studies rated as partly effective in reducing population size of a non-native fish (35% of the data sets). In a few of these cases, reductions in abundance were observed in some but not all waterbodies (or sections) (e.g., Franssen et al. 2014), or projects were still considered on-going (e.g., Scopettone et al. 2012). For other studies, although a reduction in population size was reported, either compensatory reproduction of mature fish that survived removal efforts from previous years (e.g., Carmona-Catot et al. 2010) or immigration and recruitment pulses after treatment, subsequently resulted in increased numbers of younger fish (e.g., Saunders et al. 2015). Furthermore, although declines in non-native fish abundance with removal efforts were observed in some studies, the efficacy of the electrofishing removal was potentially confounded by external(s) systemic decline witnessed in comparator groups (e.g., Coggins 2008). See Table S12 for summary characteristics and results of studies implementing electrofishing alone for population control of a non-native fish species.

***Passive and active netting.*** – Passive and active netting measures were reported effective in reducing population size of a non-native fish in 25%, and 67% of data sets, respectively. Both netting categories had relatively small sample sizes compared to the number of electrofishing cases (Fig. 6*h* and *i*), severely limiting analysis of the effectiveness of these measures for population control. Passive removal measures used to reduce population size included fyke (8-16 mm), and gill nets (10-38 mm). Seining was



728 the only active removal measure used (i.e., 4.8 mm mesh sizes and conventional  
commercial seining using 35-mm square mesh size guided by Judas fish). Seventy  
730 percent of the data sets (4 studies) were conducted in the USA, with two studies in  
Europe, and a single study on a lake complex in Waikato, New Zealand. Passive and  
732 active removal measures have been investigated in a range of lake sizes (2500-120,000  
m<sup>2</sup>), and in two rivers (80.5-km reach; and three 16-km long reaches; Trammel et al.  
734 2004). Both ineffective population control data sets were from this single study on rivers  
[93]. Only two studies employed a BACI study design (Trammel et al. 2004; Britton et al.  
736 2010); all others used a BA design. Passive and active netting was applied for 1 to 20  
years; however, this variable did not appear to be related to population control  
738 effectiveness. None of the passive or active removal measures were used continuously  
throughout the year, with 60% of the data sets conducted in a single season. From the  
740 available information, the number of removal treatments ranged from 1-15; with limited  
information reported in longest duration study (i.e., Bigelow et al. 2017). Interestingly,  
742 the single study with the greatest number of treatments was found to be ineffective in  
reducing population size. Trammel et al. (2004) suggested that although a reduction of  
744 non-native cyprinids was observed, this reduction was quickly offset by reproduction and  
that many smaller sized fish escaped through the seine nets. There were no apparent  
746 patterns between passive or active netting effectiveness for population control and the  
presence of a containment measure(s), or outcome category. See Table S13 for summary  
748 characteristics and results of studies implementing passive or active netting alone for  
population control of a non-native fish species.

750

***Combinations of physical removals for eradication.*** – A few studies have combined

various physical removal measures in an attempt to eradicate a non-native fish (6 studies), with 50% of them reporting successful eradications. Most of the included studies appear to be conducted in relatively larger lakes than the majority of the previously discussed studies [range: 23,400 - 53,100,00 m<sup>2</sup> (or 2.34-531 ha)]. The number of different types of measures used in combination was 2 or 5, both occurring in three studies each. All of these studies used at least one form of passive netting (i.e., gill, fyke, seine nets) or trapping (i.e., minnow or plastic bottle traps), and electrofishing.

Keeping in mind the small number of studies, there did not appear to be a pattern between the number of measures used or the combination of measures and eradication effectiveness. Reported information was limited on the number of applications and the time between implementation of each of the measures. From what information could be extracted, the combination of measures were implemented in relatively short duration of each other, if not simultaneously. Note here again, however, the two studies that investigated the effectiveness of a combination of physical removal methods for either eradication or population control, or that had unclear objective statements, were both found to be ineffective for eradication. See Table S14 for summary characteristics and results of studies implementing combinations of physical removal measures for eradication of a non-native fish species.

***Combinations of physical removals for population size control.*** – There were greater number of studies using a combination of physical removal measures for non-native fish

774 population control than for eradication (19 data sets, 15 studies). A combination of  
 physical removal measures was reported effective in reducing population size of a non-  
 776 native fish in 32% of data sets. Studies using multiple physical removal measures for  
 population control were widely conducted across locales and waterbody types, and  
 778 targeted a variety of non-native fish species; however, these factors did not appear to be  
 associated with effectiveness. The number of different types of measures used in  
 780 combination ranged from 2 to 5; the majority of which used two physical removal  
 measures (74% of data sets). Combinations of measures were applied simultaneously.  
 782 There did not appear to be a pattern between the number of measures used or the  
 combination of measures, and population control effectiveness. See Table S15 for  
 784 summary characteristics and results of studies implementing combinations of physical  
 removal measures for population size control of a non-native fish species.

786

### 788 ***Biological treatment***

Information on the effectiveness of biological control measures to eradicate or control  
 790 population size of non-native fish is very limited. Only a single study included in the  
 review used a biological control measure alone for removal of a non-native fish species.  
 792 Koenig et al. (2015) investigated the effectiveness of introducing sterile tiger  
 muskellunge (i.e., Northern pike *Esox lucius* x Muskellunge *E. masquinongy*) to eradicate  
 794 or suppress brook trout populations in alpine lakes in Idaho, USA. Using a BACI study  
 design, Koenig et al. (2015) compared CPUE from 13 stocked lakes – each stocked once  
 796 and at a constant density of 40 fish/ha – to four control lakes 4-5 years after predator

stocking. Complete eradication occurred in 4 of the 13 lakes within 2-5 years after  
 798 stocking, and declines in CPUE were seen for both treatment and control lakes, resulting  
 in partial effectiveness ratings for both eradication and population control (Fig. 6j and k).  
 800 This study was assessed as having medium study validity.

### 802 ***Harvest regime treatment***

Very few studies on harvest regime measures were included in the review (Fig. 6l). Two  
 804 forms of intentional over-fishing for population control of target species were evaluated  
 in relatively large water systems in the USA using: (1) gill, trammel and hoop nets, and  
 806 seine hauls (MacNamara et al. 2016), and (2) angling (Larson et al. 1986). During a 3-  
 year treatment period (c. 340 crew-days per year), MacNamara et al. (2016) reported that  
 808 the overall density of silver (*Hypophthalmichthys molitrix*) and bighead carp (*H. nobilis*)  
 decreased by over 40% and subsequently remained stable in different reaches of the  
 810 Upper Illinois River, USA. In a comparatively short-duration (9-week) evaluation of an  
 experimental fishery in Tennessee, USA, angling was found to reduce the density of non-  
 812 native rainbow trout (Larson et al. 1986). However, the fishery was found to have minor  
 immediate effect on the smallest size class of fish.

### 814 ***Environmental treatment***

816 Two low validity studies used an environment measure alone, in the form of water body  
 dewatering, for removal of a non-native fish species (Fig. 6m and n). These studies found  
 818 that one attempt at pond dewatering was ineffective in eradicating the topmouth gudgeon  
 (*Pseudorasbora parva*) in North Yorkshire, England (Pond 3: Britton et al. 2008), but

effective in reducing the abundance of Eastern mosquitofish (*Gambusia holbrooki*) within multiple ponds in New South Wales, Australia.

### ***Combinations of different removal measures***

Nearly 13% of the data sets are evaluations of various combinations of removal measures (20 data sets from 16 studies). Comparisons of the effectiveness within, or across these combinations are difficult because it is not always possible to determine whether successful eradication or population control is a result of a single intervention or the cumulative effects of two or more interventions within that combination. This is especially true if applications are conducted simultaneously or in close temporal proximity of each other, and/or if limited details are provided to determine otherwise. Nonetheless, some general patterns can be seen from the studies. See Table S16 for summary characteristics and results of studies implementing various combinations of removal measures for population control or eradication of a non-native fish species

Although limited in number, there are studies showing effective eradication with lake dewatering in conjunction with chemical treatment. Successful eradication of non-native fish using the combination of dewatering of lakes/ponds followed shortly after by one chemical application of lime was reported in two studies (David 2003; Britton et al. 2008). For both studies, post-monitoring was reportedly conducted shortly after liming had been implemented. In a third study, Inland Fisheries Service (2005) reported the ineffectiveness of two predatory fish species (rainbow and brown trout) to eradicate Eastern mosquitofish in a reservoir in Tasmania. Although very little details are provided – resulting in a very low study validity assessment–, after the biological control attempt

failed, the reservoir was subsequently dewatered and treated with a chemical (the type  
844 unstated) that was reported to be successful in eradicating the non-native population.

Mixed results have been reported for the effectiveness of stocking predatory fish  
846 for population control following unsuccessful eradication attempts using rotenone. Ward  
et al. (2008) evaluated the effectiveness of utilizing Bear Lake cutthroat trout  
848 (*Oncorhynchus clarkii utah*) to control Utah chub (*Gila atraria*) populations in a  
reservoir in Utah, USA, and over a 16-year period, predacious cutthroat trout were  
850 effective in controlling the chub population. Conversely, Michaels (2011) found that a  
large piscivore population, primarily largemouth bass (*Micropterus salmoides*), were  
852 ineffective in controlling common carp numbers in Illinois, USA. Both studies were  
classified as very low study validity as a result of deficient BA study designs.

854 Studies implementing a combination of physical and harvest regime measures also  
had mixed results for removal effectiveness. In all three cases, timing of applications for  
856 the different treatments overlapped. Earle et al. (2009) reported decreased abundance of  
brook trout after 11 years of selective harvest by anglers and electrofishing treatments.  
858 Using these same treatments, Evangelista et al. (2015) found that removal effort did not  
affect the total abundance of non-native North American pumpkinseed (*Lepomis*  
860 *gibbosus*) in France. Furthermore, an intensive study in Miramichi Lake, New  
Brunswick, Canada found that a combination of multiple physical removal measures and  
862 harvesting reduced the size of a smallmouth bass population (*Micropterus dolomieu*), but  
complete eradication was not achieved (DFO 2013).

864 The most frequent combination of removal measures included physical and  
chemical treatments to eradicate a non-native fish species (50% of the combination data

866 set). Eradication was reported effective in 60% of these cases. Often physical removal  
measure(s) were used prior to chemical treatment(s) to minimize injury or mortality to  
868 native species present in the study waterbody, and/or remove as many non-natives as  
possible (e.g., Lintermans and Rutzou 1990; Lintermans and Bourne 2011); most of these  
870 attempted eradication attempts were successful (but see Lintermans and Rutzou (1990) which  
reported eradication in some but not all ponds due to dense submerged weed beds and  
872 fringing emergent vegetation preventing mixing of rotenone). Buktenica et al. (2013), for  
example, reported a successful eradication of brook trout from Sun Creek, Oregon, USA,  
874 after 14 years of using electrofishing in the smaller headwaters of the creek, and the  
combination of electrofishing and antimycin treatments (5 applications between 1992-  
876 2005) in the larger downstream reaches. The use of trap-net electrofishing (i.e., custom-  
designed net constructed of 0.95-cm nylon mesh including two wings directing fish,  
878 herded by backpack electrofishers, through a fyke tunnel into a net bag) was reportedly  
very effective for removing brook trout and salvaging the native bull trout (*Salvelinus*  
880 *confluentus*) prior to chemical treatments (Buktenica et al. 2013). In another situation,  
chemical treatment with rotenone was applied first to Elk Creek, Yellowstone National  
882 Park, USA – a water system devoid of any native fish – and was followed by  
electrofishing (Ertel et al. 2017). Both treatments were applied once a year for three years  
884 resulting in the successful eradication of brook trout. Only one study reported an  
ineffective eradication attempt using the combination of physical and chemical measures.  
886 In a rapid response to round goby (*Neogobius melanostomus*) in Pefferlaw Brook,  
Ontario, Canada, Dimond et al. (2010) reported a failed attempt at eradication after using  
888 a single treatment of rotenone. Because an additional treatment of rotenone was not

possible because the permit was limited to a single application, monitoring and removal  
 890 intensified through the use of passive trapping, seining, electrofishing and angling;  
 however, their attempts at eradication were unsuccessful and efforts then shifted to  
 892 monitoring the spread of the non-native (Dimond et al. 2010).

Lastly, combinations involving physical and environmental measures have shown  
 894 mixed results. Beatty and Morgan (2017) reported complete eradication of European  
 perch from a reservoir in Western Australia using a combination of gillnetting and  
 896 seining, and reservoir dewatering. In a different reservoir in Western Australia, however,  
 Molony et al. (2005) reported unsuccessful eradication but effective reduction in  
 898 abundance of European perch using a combination of gillnetting to reduce abundance of  
 perch prior to dewatering, followed by a concussive technique using emulsion explosives.

## 900 **Discussion**

### 902 **Implications for Management**

Here, we present what we believe to be the first comprehensive review that  
 904 systematically evaluates the quality and quantity of the existing literature base on the  
 topic of the effectiveness of different non-native fish eradication and control methods.  
 906 Although much of the evidence is based on poorly documented studies with inadequate  
 experimental designs, and therefore considerable caution is warranted, our review  
 908 nevertheless highlights some general points of consideration for management agencies  
 and researchers.

910 First, when the goal of a management study is non-native fish eradication,  
 chemical treatments had relatively high success rates (antimycin 75%; rotenone 89%)



912 compared to other interventions applied. Rotenone, in particular, was more commonly  
and widely applied globally than any other intervention measure for eradication, and  
914 often only required one application (Table S9). Study evaluations of electrofishing and  
passive removal measures showed successful eradication is possible (58% each  
916 respectively); however, intensive effort is often required with multiple treatments over a  
number of years (Table S10 and S11). Furthermore, effectiveness of electrofishing  
918 studies may be improved by having explicitly stated management objectives with study  
designs developed with those specific target objectives in mind. Although various  
920 combinations of removal measures in an attempt to eradicate a non-native fish have been  
used, many of these combinations have been applied in relatively few studies. The most  
922 effective combination with the most available data is the combination of physical and  
chemical measures (effective in 6 of 10 data sets; Table S16).

924       Second, when the goal of a management project is to control non-native fish  
population size, the effectiveness of different removal measures was quite variable with  
926 limited identifiable reasons for such variation. Of the studies with sufficient information,  
electrofishing had the highest success for population size control (56% of data sets);  
928 however, no discernible patterns could be found to explain variation in population control  
effectiveness (Table S12). Relatively few studies have been conducted on single passive  
930 and active netting measures, limiting adequate comparisons of effectiveness. Studies  
using multiple physical removal measures for population control were widely conducted  
932 across locales and waterbody types, and targeted a variety of non-native fish species;  
however, results showed a relatively low success rate (32% of data sets).

Finally, other removal techniques besides physical and chemical measures have been used in attempt to remove non-native fish from freshwater ecosystems, but they were comparatively under-represented in the available literature base. These include, – either alone or in combination with other techniques – biological control, harvest regimes, or water-level management measures.

### **Implications for Research**

We believe one of the most important implications for researchers (and managers) is that many previously conducted projects have likely been undocumented. This failure to document and/or share knowledge on past efforts has undoubtedly come at a cost of lost learning opportunities, and wasted resources across jurisdictions. It became apparent through discussions with our advisory team and public engagement that much of the transfer of knowledge happens through informal discussion between networks of colleagues. Transfer of knowledge through informal networks is most certainly of value and should absolutely continue; however, knowledge transfer would be enhanced if the information is disseminated in a manner that ensures it will be permanently archived (in accessible formats) and more broadly distributed to those who require the information.

Failure to document and/or share knowledge on past efforts is not unique to our review topic (e.g., Davis et al. 2008; Ramstead et al. 2012; Lintermans 2013), and further underscores the need to make such information broadly available. One approach that might be of benefit is the use of journals that encourage submission of papers that document the outcomes of management practice (or field interventions) such as case study reports (e.g., Journal of Fish and Wildlife Management, Restoration Ecology,

Environmental Management). Another approach could include forming collaborations  
958 between practitioners and scientists from universities, government agencies, or other  
organizations that may have more time and resources to help disseminate the information  
960 (Ramstead et al. 2012).

Our review highlights that there is still considerable room for improvement in our  
962 evaluations of non-native fish removal methods. The current evidence base is dominated  
by poorly documented studies with inadequate experimental designs; an observation that  
964 has been noted in previous reviews on this topic (Meronek et al. 1996; Corfield et al.  
2007; Ayres and Clunie 2010). This may, in large part, be a result of the general approach  
966 taken with non-native fish management which is based on site-specific problem solving,  
and as such, relatively few studies incorporate replicated and controlled investigations  
968 with rigorous, long-term quantitative monitoring. Because of time and resource  
constraints, an adaptive management approach is often implemented, whereby the  
970 performance metric becomes the reduction in non-native fish abundance. As Corfield et  
al. (2007) noted, however, this approach is limited because measures of fish population  
972 size or the response of impacted species/communities are rarely used, and the level of  
control necessary to achieve desired goals remains unknown.

974 We also acknowledge there can be operational realities that are not always  
conducive to conducting robust research projects (e.g., repeated visits to isolated study  
976 locations, finding suitable analogous controls in close proximity within a study area), or  
ethical issues that might prevent activities that are harmful or inappropriate for species  
978 conservation (e.g., monitoring control sites where non-native fish are known to be present  
and possibly threatening native populations and not applying a removal measure).

Nevertheless, to improve our knowledge on when, where, and how non-native fish removal programs should be implemented, we need to modify our approach to evaluating the effectiveness of removal measures. In this regard, we provide a number of recommendations for future studies (see Table A2). Overall, explicitly stated objectives, better data reporting, study designs that (when possible and appropriate) incorporate experimentation into the process, use of quantitative outcome measures, and long-term assessments of removal methods are recommended. However, incorporating such recommendations will require greater funding from management agencies.

There are a number of knowledge gaps on the effectiveness of non-native fish removal methods that deserve further study. First, while previous studies have underscored variables that can affect the success of different removal measures [e.g., habitat complexity, physical water properties, and species-specific factors (e.g., Kolar et al. 2010; Britton et al. 2011b)], given the complexities of the natural environment, interactions between numerous variables makes determination of relationships between a single factor and outcome challenging. The lack of information reported on key environmental and methodological variables precluded an assessment of the effect of these sources of heterogeneity in a robust manner. Furthermore, even when reported, there was often not enough variation in values of the variables to determine whether they influenced the effectiveness of removal measures. For example, all electrofishing evaluations were conducted in lotic systems, mostly smaller creeks/streams, and in one relatively larger, but simple in morphology, river study. Furthermore, most single passive netting studies for non-native fish eradication have been conducted in relatively small [i.e., <90,000 m<sup>2</sup> (or 9 ha)], shallow [i.e., ≤11 m] lentic systems (Table S11). Second,

there was an insufficient number of studies that investigated the use of biological control,  
1004 harvest regime measures, or water-level management to draw meaningful conclusions on  
their effectiveness for non-native fish removal. To better inform management decisions,  
1006 we need to improve research and data reporting for a broader range of removal measures.  
Third, the majority of the research has focused on a small number of fish species. As we  
1008 continue to become globalized, the potential for invasion of non-native fish is real via one  
of the many invasion pathways. Being able to identify approaches that are most effective  
1010 for a given species would be desirable. Similarly, there is little research on understanding  
the phenotypic characteristics of individuals within a population that fail to be eradicated.  
1012 Do those individuals exhibit a particular behaviour (e.g., preference for deep water; see  
Sih et al. 2012) or have a particular physiology (e.g., metabolic rate or physiological  
1014 capacity; see Lennox et al. 2015) that makes them less vulnerable to eradication or  
control? Knowing such information could provide insight into how to potentially adjust  
1016 eradication and control efforts to better target all individuals in a given target population.  
These topics are at the fore of invasive species science and are being explored for sea  
1018 lamprey in the context of pesticide resistance (Dunlop et al. 2017).

To facilitate the knowledge base required for developing more effective removal  
1020 methods, we have the following recommendations for reporting of future studies. First,  
authors should provide raw data in an appendix or data archiving site. Outcome data  
1022 should be reported for each year before and after implementation of a removal measure,  
and for each control and impact site *separately*. In other words, outcome data should not  
1024 be combined across years and/or sites and authors should clearly distinguish before,  
during, and after intervention implementation periods, for each intervention method

1026 applied. Outcome data should also be recorded separately for each species or species  
 group wherever possible. Second, authors should include information on: (i) study  
 1028 locations (e.g., waterbody type, waterbody area, depth, open or closed waterbody system,  
 pH, temperature, discharge, plant density or coverage, canopy coverage, waterbody  
 1030 accessibility, and presence of containment measures prior to or during study), (ii) species-  
 specific information (e.g., habitat preferences, time since non-native introduction or  
 1032 detection, vectors of introduction, and the extent that the population is established), (iii)  
 the study design (e.g., outcome sampling method, outcome measure used, and duration of  
 1034 outcome sampling), (iv) interventions (e.g., type of removal measure(s), number of  
 applications per intervention, number of different interventions, timing of application in  
 1036 relation to other applied interventions, if >1 intervention, method of application, and  
 seasonality of intervention application), and (v) the overall project (e.g., level of  
 1038 intervention maintenance, if applicable, and project costs). If this information is already  
 available in another published study, authors should direct readers to that information. If  
 1040 we are to further our understanding of removal measure effectiveness, it is essential we  
 make all monitoring data available and provide comprehensive information on study  
 1042 locations, study design, intervention types and details of their application, and the  
 outcomes used and how they were measured.

1044

### **Review limitations**

1046 There were a number of limitations of this review. These limitations fall into three  
 general (but interrelated) categories: (1) lack of high quality (low bias) studies; (2) lack of

1048 information reported on key environmental and methodological variables; (3)  
inaccessibility of data.

1050 First, there was a paucity of studies designed to address our primary question in a  
robust, quantitative manner. Over 75% of removal projects were considered to have very  
1052 low or low study validity, warranting considerable caution when interpreting removal  
measure effectiveness. The major causes for these classifications were due to: (1) low  
1054 spatial/temporal replication (i.e., 47% of the included data sets had measurements for  
either one year before and one year after treatment for BA designs, or one control site and  
1056 one impact site for CI designs); inadequate replication effectively limited effect size  
estimation for meta-analytical purposes for these data sets; (2) the use of a qualitative  
1058 outcome measure for the comparator group and/or intervention group (i.e., 53% of data  
sets), limited our ability to use standard effect size estimates, and (3) relatively short  
1060 duration of post-treatment monitoring (e.g., 54% of data sets did not conduct any ‘true’  
post-treatment monitoring; of those that did, 49% only did so  $\leq 1$  year after the  
1062 intervention was applied).

Second, missing information in relation to study methodology and environmental  
1064 characteristics was a common issue. Key details were often not reported, or not easily  
identifiable, in relation to the date of intervention application when more than one type of  
1066 intervention was applied, the number of applications, and accurate information on time  
since invasion. Similarly, information on various environmental variables related to the  
1068 physical and chemical characteristics of the study location(s) were often not reported  
(e.g., depth, temperature, and whether the study waterbody was open or closed were  
1070 reported in 38%, 20%, 54% of data sets, respectively). Inadequate data reporting severely

limited our ability to address one of our main review questions: ‘What factors influence the effectiveness of each type of removal method and in what context is each technique most effective?’.

Lastly, we believe one of the greatest limitations of this review is that many previous studies have not been documented. Despite our best efforts to retrieve as much published and grey literature as possible, including discussions with our advisory team and public engagement over the course of this review, studies with limited, or a complete lack of documentation were common. It is difficult to speculate whether and how our results may be biased without inclusion of these studies; however, we did observe a higher ratio of effective to ineffective removal attempts from published articles compared to unpublished documents (6:1 and 3.6:1, respectively). If many ineffective removal attempts went unreported, our results may be biased by a tendency to report more frequently on effective studies. Although the “file drawer effect” may be partly responsible for this pattern, another potential explanation is that most removal studies are associated with management actions rather than research experiments. Furthermore, most management practitioners are not rewarded for publishing findings nor provided the support to do so.

In addition to possible publication bias, there were some geographical biases in the data. The majority of studies were from North American (62% of studies), in a particular USA (51% of studies), potentially limiting interpretation of review results to other geographic regions.

## Conclusions



1094 Our review highlights several key points of consideration for both the management of  
non-native fish and research on non-native fish eradication and population control  
1096 methods. First, the evidence base was dominated by poorly documented studies with  
inadequate experimental designs. For proper evaluation and interpretation of the efficacy  
1098 of non-native fish management techniques, programs should have explicitly stated  
objectives, and study designs that (when possible and appropriate) incorporate replicated  
1100 and controlled investigations with rigorous, long-term quantitative monitoring (i.e.,  
measures of fish population size both before and after treatment sampling rather than  
1102 presence/absence data) (Table A2). Second, insufficient data reporting on important  
environmental and methodological variables severely limited our ability to make strong  
1104 conclusions about the relationships between non-native fish abundance and different  
methods of eradication and population control, or the factors that influence the overall  
1106 success rate of each type of method. To facilitate the knowledge base required for  
developing more effective removal methods, we need to improve data reporting by  
1108 providing comprehensive information on study locations, study design, intervention types  
and details of their application, and the outcomes used and how they were measured.  
1110 Lastly, our review would have been stronger if the results of more evaluations of removal  
measures had been made more widely available. Assessments of fish eradication and  
1112 population control methods should be disseminated in a manner that ensures they will be  
permanently archived and more broadly accessed by those who require the information.

1114

1116

## Acknowledgements

1118 The study was primarily supported by Parks Canada. Additional support is provided by the  
 1120 Natural Science and Engineering Research Council of Canada, The Canada Research  
 1122 Chairs Program, and Carleton University. The authors would like to thank several  
 1124 reviewers and collaborators who provided valuable insights to strengthen this review  
 1126 including: Parks Canada staff including Mark Taylor, Bill Hunt, Scott Parker, Shelley  
 Humphries, and Chris McCarthy. We also thank Kim Birnie-Gauvin for help with article  
 screening and Petra Szekeres for early meta-data extraction. Any use of trade, firm or  
 product names is for descriptive purposes only and does not imply endorsement by the U.S.  
 Government.

## 1128 References

Ayres, R., and Clunie, P. 2010. Management of freshwater fish incursions: a review.  
 1130 PestSmart Toolkit publication, Invasive Animals Cooperative Research Centre,  
 Canberra, Australia.

1132 Baker, G., Darby, N., and Williams, T. 2010. Bonneville cutthroat trout restoration  
 project: Great Basin National Park. Department of the Interior, National Park  
 1134 Service, Natural Resources Program Center.

Beamesderfer, R.C. 2000. Managing fish predators and competitors: deciding when  
 1136 intervention is effective and appropriate. Fisheries, **25**(6):18-23. doi:10.1577/1548-  
 8446(2000)025<0018:MFPACD>2.0.CO;2.

- 1138 Beatty, S.J., and Morgan, D.L. 2017. Rapid proliferation of an endemic galaxiid  
following eradication of an alien piscivore (*Perca fluviatilis*) from a reservoir. J.  
1140 Fish Biol. **90**(3):1090-1097. doi:10.1111/jfb.13214.
- Bigelow, P.E., Doepke, P.D., Bertel, B.D., Guy, C.S., Syslo, J.M., and Koel, T.M. 2017.  
1142 Suppressing non-native lake trout to restore native cutthroat trout in Yellowstone  
Lake. Yellowstone Science, **25**(1):53-59.
- 1144 Boogaard, M.A., Bills, T.D., Selgeby, J.H., and Johnson, D.A. 1996. Evaluation of  
piscicides for control of ruffe. N. Am. J. Fish. Manage. **16**(3):600-607.  
1146 doi:10.1577/1548-8675(1996)016<0600:EOPFCO>2.3.CO;2.
- Britton, J.R., and Brazier, M. 2006. Eradicating the invasive topmouth gudgeon,  
1148 *Pseudorasbora parva*, from a recreational fishery in northern England. Fisheries  
Manag. Ecol. **13**(5):329-335. doi:10.1111/j.1365-2400.2006.00510.x.
- 1150 Britton, J.R., Brazier, M., Davies, G.D., and Chare, S.I. 2008. Case studies on eradicating  
the Asiatic cyprinid *Pseudorasbora parva* from fishing lakes in England to prevent  
1152 their riverine dispersal. Aquat. Conserv. **18**(6):867-876. doi:10.1002/aqc.919.
- Britton, J.R., Davies, G.D., and Brazier, M. 2010. Towards the successful control of the  
1154 invasive *Pseudorasbora parva* in the UK. Biol. Invasions, **12**(1):125-131.  
doi:10.1007/s10530-009-9436-1.
- 1156 Britton, J.R., Copp, G.H., Brazier, M., and Davies, G.D. 2011a. A modular assessment  
tool for managing introduced fishes according to risks of species and their  
1158 populations, and impacts of management actions. Biol. Invasions, **13**(12):2847-  
2860. doi:10.1007/s10530-011-9967-0.

- 1160 Britton, J.R., Gozlan, R.E., and Copp, G.H. 2011*b*. Managing non-native fish in the  
environment. *Fish Fish.* **12**(3):256-274. doi:10.1111/j.1467-2979.2010.00390.x.
- 1162 Buhle, E.R., Margolis, M., and Ruesink, J.L. 2005. Bang for buck: cost effective control  
of invasive species with different life histories. *Ecol. Econ.* **52**(3):355-366.  
doi:10.1016/j.ecolecon.2004.07.018.
- 1164 Buktenica, M.W., Hering, D.K., Girdner, S.F., Mahoney, B.D., and Rosenlund, B.D.  
2013. Eradication of nonnative brook trout with electrofishing and antimycin-A and  
the response of a remnant Bull Trout population. *N. Am. J. Fish.*  
*Manage.* **33**(1):117-129. doi:10.1080/02755947.2012.747452.
- 1166 Carmona-Catot, G., Moyle, P.B., Aparicio, E., Crain, P.K., Thompson, L.C., and García-  
Berthou, E. 2010. brook trout removal as a conservation tool to restore Eagle Lake  
rainbow trout. *N. Am. J. Fish. Manage.* **30**(5):1315-1323. doi:10.1577/M10-077.1.
- 1172 Caudron, A., and Champigneulle, A. 2011. Multiple electrofishing as a mitigate tool for  
removing nonnative Atlantic brown trout (*Salmo trutta* L.) threatening a native  
Mediterranean brown trout population. *Eur. J. Wildlife Res.* **57**(3):575-583.  
doi:10.1007/s10344-010-0468-8.
- 1176 [CEE] Collaboration for Environmental Evidence. 2013. Guidelines for systematic  
review and evidence synthesis in environmental management. Version 4.2.  
*Environ. Evid.* [online] Available from [http://environmentalevidence.org/wp-](http://environmentalevidence.org/wp-content/uploads/2014/06/Review-guidelines-version-4.2-finalPRINT.pdf)  
[content/uploads/2014/06/Review-guidelines-version-4.2-finalPRINT.pdf](http://environmentalevidence.org/wp-content/uploads/2014/06/Review-guidelines-version-4.2-finalPRINT.pdf) [accessed  
1180 26 Feb 2015].
- [CEE] Collaboration for Environmental Evidence. 2018. Guidelines and standards for  
1182 evidence synthesis in environmental management. Version 5.0. Available from

- http://www.environmentalevidence.org/information-for-authors. [accessed July 28  
 1184 2018].
- Clarke Murray, C., Pakhomov, E.A., and Therriault, T.W. 2011. Recreational boating: a  
 1186 large unregulated vector transporting marine invasive species. *Divers. Distrib.*  
 17(6):1161-1172. doi: 10.1111/j.1472-4642.2011.00798.x.
- 1188 Clearwater, S.J., Hickey, C.W., and Martin, M.L. 2008. Overview of potential piscicides  
 and molluscicides for controlling aquatic pest species in New Zealand. *Science for*  
 1190 *Conservation*, **283**:1-74.
- Closs, G.P., Ludgate, B., and Goldsmith, R.J. 2001. Controlling European perch (*Perca*  
 1192 *fluviatilis*): lessons from an experimental removal. *In* Proceedings of a workshop  
 entitled "Managing invasive freshwater fish in New Zealand", Hamilton, New  
 1194 Zealand, 10-12 May 2001. *Hosted* Department of Conservation, New Zealand. pp.  
 37-48.
- 1196 Coggins, L.G. Jr. 2008. Active adaptive management for native fish conservation in the  
 Grand Canyon: implementation and evaluation. Doctoral dissertation, University of  
 1198 Florida, Gainesville, FL.
- Cooke, S.J, Wesch, S., Donaldson, L.A., Wilson, A.D.M., and Haddaway, N.R. 2017. A  
 1200 call for evidence-based conservation and management of fisheries and aquatic  
 resources. *Fisheries*. **42**(3):143-149. doi: 10.1080/03632415.2017.1276343.
- 1202 Copp, G.H., Russell, I.C., Peeler, E.J., Gherardi, F., Tricarico, E., Macleod, A., Cowx,  
 I.G., Nunn, A.D., Occhipinti-Ambrogi, A., Savini, D., Mumford, J., and Britton,  
 1204 J.R. 2016. European non-native species in aquaculture risk analysis scheme – a

- summary of assessment protocols and decision support tools for use of alien species  
 1206 in aquaculture. *Fish. Manag. Ecol.* **23**(1):1–11. doi: 10.1111/fme.12074.
- Corfield, J., Diggles, B., Jubb, C., McDowall, R.M., Moore, A., Richards, A., and Rowe,  
 1208 D.K. 2007. Draft final report for the project Review of the impacts of introduced  
 aquarium fish species that have established wild populations in Australia. Prepared  
 1210 for the Australian Government Department of the Environment and Water  
 Resources, Canberra, Australia.
- David, B. 2003. Eradication of koi carp from an enclosed pond in Houhora. Department  
 1212 of Conservation Internal Working Report. Department of Conservation, Hamilton  
 1214 (unpublished report).
- Davis, G.S., and Britton, J.R. 2015. Assessing the efficacy and ecology of biocontrol and  
 1216 biomanipulation for managing invasive pest fish. *J. Appl. Ecol.* **52**(5):1264-1273.  
 doi: 10.1111/1365-2664.12488.
- Davis, Z.G., Tyler, C., Stewart, G.B., and Pullin, A.S. 2008. Are current management  
 1218 recommendations for saproxylic invertebrates effective? a systematic review.  
 1220 *Biodivers. Conserv.* **17**(1):209-234. doi:10.1007/s10531-007-9242-y.
- [DFO] Department of Fisheries and Oceans Canada. 2013. Review of control and  
 1222 eradication activities in 2010 to 2012 targeting Smallmouth Bass in Miramichi  
 Lake, New Brunswick. DFO Can. Sci. Advis. Sec. Sci. Resp. 2013/012.
- Dimond, P.E., Mandrak, N.E., and Brownson, B. 2010. Summary of the rapid response to  
 1224 round goby (*Neogobius melanostomus*) in Pefferlaw Brook with an evaluation of  
 1226 the national rapid response framework based on the Pefferlaw Brook experience.  
 DFO Can. Sci. Advis. Sec. Res. Doc. 2010/036. vi +33p.

- 1228 Donaldson, L.A., and Cooke, S.J. 2016. The effectiveness of non-native fish eradication  
techniques in freshwater ecosystems: a systematic review protocol. *Environ. Evid.*  
1230 **5**:12. doi: 10.1186/s13750-016-0063-x.
- Dunlop, E.S., McLaughlin, R., Adams, J.V., Jones, M., Birceanu, O., Christie, M.R.,  
1232 Criger, L.A., Hinderer, J.L.M., Hollingworth, R.M., Johnson, N.S., Lantz, S.R., Li,  
W., Miller, J., Morrison, B.J., Mota-Sanchez, D., Muir, A., Sepúlveda, M.S.,  
1234 Steeves, T., Walter, L., Westman, E., Wirgin, I., and Wilkie, M.P. 2017. Rapid  
evolution meets invasive species control: the potential for pesticide resistance in sea  
1236 lamprey. *Can. J. Fish. Aquat. Sci.* **75**(1):152-168. doi: 10.1139/cjfas-2017-0015.
- Earle, J.E., Paul, A.J., Stelfox, J.D. 2010. Quirk Creek population estimates and one-pass  
1238 electrofishing removal of brook trout–2009. Unpublished report, Fish and Wildlife  
Division, Alberta Sustainable Resource Development, Cochrane, Alberta.
- 1240 Elkins, A., Barrow, R., and Rochfort, S. 2009. Carp chemical sensing and the potential of  
natural environmental attractants for control of carp: a review. *Environ. Chem.*  
1242 **6**(5):357-368. doi: 10.1071/EN09032.
- Ertel, B.D., Heim, K.C., Arnold, J.L., Detjens, C.R., and Koel, T.M. 2017. Preservation  
1244 of native cutthroat trout in northern Yellowstone. *Yellowstone Science*, **25**(1):35-  
41. Available from <http://www.nrcresearchpress.com/page/er/authors#9d> [accessed  
1246 20 April 2017].
- Evangelista, C., Britton, R.J., and Cucherousset, J. 2015. Impacts of invasive fish  
1248 removal through angling on population characteristics and juvenile growth  
rate. *Ecol. Evol.* **5**(11):2193-2202. doi: 10.1002/ece3.1471.

- 1250 Fausch, K.D., Rieman, B.E., Young, M.K., and Dunham, J.B. 2006. Strategies for  
conserving native salmonid populations at risk from nonnative fish invasions:  
1252 tradeoffs in using barriers to upstream movement. General Technical Report  
RMRS-GTR-174, USDA Forest Service, Rocky Mountain Research Station, Fort  
1254 Collins, Colorado.
- Finlayson, B.J., Schnick, R.A., Cailteux, R.L., DeMong, L., Horton, W.D., McClay W.,  
1256 Thompson, C.W., and Tichacek, G. 2000. Rotenone Use in Fisheries Management:  
Administrative and Technical Guidelines Manual [online]. American Fisheries  
1258 Society: Maryland, Bethesda, Maryland. Available from  
[http://www.fisheriessociety.org/rotenone/Rotenone\\_Manual.pdf](http://www.fisheriessociety.org/rotenone/Rotenone_Manual.pdf) [accessed July  
1260 2015].
- Finnoff, D., Shogren, J.F., Leung, B., and Lodge, D. 2007. Take a risk: preferring  
1262 prevention over control of biological invaders. *Ecol. Econ.* **62**(2):216-222.  
doi:10.1016/j.ecolecon.2006.03.025.
- 1264 Firehammer, J.A., Vitale, A.J., and Hallock, S.A. 2009. Implementation of fisheries  
enhancement opportunities on the Coeur d'Alene Reservation. 2007 Annual Report.  
1266 Coeur d'Alene Tribe Fish, Water, and Wildlife Program, Portland OR.
- Franssen, N.R., Davis, J.E., Ryden, D.W., and Gido, K.B. 2014. Fish community  
1268 responses to mechanical removal of nonnative fishes in a large southwestern  
river. *Fisheries*, **39**(8):352-363. doi:10.1080/03632415.2014.924409.
- 1270 Fredenberg, W. 2002. Further evidence that lake trout displace bull trout in mountain  
lakes. *Intermt. J. Sci.* **8**(3):143-152.



- 1272 Gaeta, J.W., Hrabik, T.R., Sass, G.C., Roth, B.M., Gilbert, S.T., and Vander Zanden,  
M.J. 2015. A whole-lake experiment to control invasive rainbow smelt  
1274 (*Actinopterygii, Osmeridae*) via overharvest and food web manipulation.  
Hydrobiologia, **745**:433-444. doi: 10.1007/s10750-014-1916-3.
- 1276 Genovesi, P. 2005. Eradication of invasive alien species in Europe: a review. Biol.  
Invasions. **7**(1):127-133. doi: 10.1007/s10530-004-9642-9.
- 1278 Gozlan, R.E., Whipps, C., Andreou, D., and Arkush, K. 2009. Identification of a rosette-  
like agent as *Sphaerothecum destruens*, a multi-host fish pathogen. Int. J. Parasitol.  
1280 **39**(10):1055-1058. doi:10.1016/j.ijpara.2009.04.012.
- Gozlan, R.E., Britton, J.R., Cowx, I., and Copp, G. 2010. Current knowledge on non-  
1282 native freshwater fish introductions. J. Fish Biol. **76**(4):751-786.  
doi:10.1111/j.1095-8649.2010.02566.x.
- 1284 Gresswell, R.E. 1991. Use of antimycin for removal of brook trout from a tributary of  
Yellowstone Lake. Trans. Am. Fish. Soc. **11**(1):83-90. doi:10.1577/1548-  
1286 8675(1991)011<0083:UOAFRO>2.3.CO;2.
- Halfyard, E.A. 2010. A review of the options for the containment, control and eradication  
1288 of illegally introduced smallmouth bass (*Micropterus dolomieu*). Fisheries and  
Oceans Canada, Oceans and Science Branch, Aquatic Resources Division, Gulf  
1290 Region, Moncton, NB.
- Hall, D.A. 1988. The eradication of European carp and goldfish from the Leigh Creek  
1292 Retention Dam. Safish. **12**:15-6.

- Hoffman, R.L., Larson, G.L., and Samora, B. 2004. Responses of *Ambystoma gracile* to  
 1294 the removal of introduced nonnative fish from a mountain lake. J. Herpetol.  
 38(4):578-585. doi:10.1670/44-04A.
- 1296 Hooper, W.C., and Gilbert, J.C. 1978. Goldfish eradication, standing crop estimates of  
 fishes and fisheries management recommendations for a small, mesotrophic New  
 1298 Brunswick lake. Fisheries Management Report No. 6. Fish and Wildlife Branch,  
 Department of Natural Resources, Fredericton, NB, Canada.
- 1300 Inland Fisheries Service. 2005. Inland Fisheries Service Annual Report 2004-05. Inland  
 Fisheries Service, Moonah, Tasmania.
- 1302 Knapp, R.A., and Matthews, K.R. 1998. Eradication of nonnative fish by gill netting from  
 a small mountain lake in California. Restor. Ecol. 6(2):207-213.  
 1304 doi:10.1111/j.1526-100X.1998.06212.x.
- Knapp, R.A., Boiano, D.M., and Vredenburg, V.T. 2007. Removal of nonnative fish  
 1306 results in population expansion of a declining amphibian (mountain yellow-legged  
 frog, *Rana muscosa*). Biol. Conserv. 135(1):11-20.  
 1308 doi:10.1016/j.biocon.2006.09.013.
- Koel, T.M., Bigelow, P.E., Doepke, P.D., Ertel, B.D., and Mahony, D.L. 2005. Nonnative  
 1310 lake trout result in Yellowstone cutthroat trout decline and impacts to bears and  
 anglers. Fisheries. 30(11):10-19. doi: 10.1577/1548-  
 1312 8446(2005)30[10:NLTRIY]2.0.CO;2.
- Koel, T.M., Arnold, J.L., Bigelow, P.E., and Ruhl, M.E. 2010. Native fish conservation  
 1314 plan/environmental assessment. National Park Service, Yellowstone National Park,  
 Wyoming.

- 1316 Koenig, M.K., Meyer, K.A., Kozfkay, J.R., DuPont, J.M., and Schrieffer, E.B. 2015.  
Evaluating the ability of tiger muskellunge to eradicate brook trout in Idaho alpine  
1318 lakes. *N. Am. J. Fish. Manage.* **35**(4):659-670.  
doi:10.1080/02755947.2015.1035467.
- 1320 Kolar, C.S., Courtenay, W.R. Jr, and Nico, L.G. 2010. Managing undesired and invading  
fishes. *In* *Inland fisheries management in North America*. 3rd ed. *Edited by* W.A.  
1322 Hubert, and M.C. Quist. American Fisheries Society, Bethesda, MD. pp. 213-259.
- Kulp, M.A., and Moore, S.E. 2000. Multiple electrofishing removals for eliminating  
1324 rainbow trout in a small southern Appalachian stream. *N. Am. J. Fish. Manage.*  
**20**(1):259-266. doi:10.1577/1548-8675(2000)020<0259:MERFER>2.0.CO;2.
- 1326 Larson, G.L., Moore, S.E., and Lee, D.C. 1986. Angling and electrofishing for removing  
nonnative rainbow trout from a stream in a national park. *N. Am. J. Fish. Manage.*  
1328 **6**(4):580-585. doi:10.1577/1548-8659(1986)6<580:AAEFRN>2.0.CO;2.
- Lennon, R.E. 1970. Control of freshwater fish with chemicals. *In* *Proceedings of the*  
1330 *Fourth Vertebrate Pest Conference*. *Edited by* R.H. Dana. West Sacramento,  
California. pp. 129-137.
- 1332 Lennox, R.J., Choi, K., Harrison, P.M., Paterson, J.E., Peat, T., Ward, T., and Cooke, S.J.  
2015. Improving science-based invasive species management with physiological  
1334 knowledge, concepts, and tools. *Biol. Invasions*. **17**(8):2213-2227. doi:  
10.1007/s10530-015-0884-5.
- 1336 Levine, J.M., and D'Antonio, C.M. 2003. Forecasting biological invasions with  
increasing international trade. *Conserv. Biol.* **17**(1):322-326. doi:10.1046/j.1523-  
1338 1739.2003.02038.x.

- Lintermans, M. 2004. Human-assisted dispersal of alien freshwater fish in Australia. New  
 1340 Zeal. J. Mar. Fresh. **38**:481-501. doi:10.1080/00288330.2004.9517255.
- Lintermans, M. 2013. A review of on-ground recovery actions for threatened freshwater  
 1342 fish in Australia. Mar. Freshwater Res. **64**(9):775-791. doi:10.1071/MF12306.
- Lintermans, M., and Bourne, C. 2011. Keeping diseases and ferals out of Cotter  
 1344 Reservoir. Presentation, Australian Society for Fish Biology conference,  
 Townsville, Australia.
- 1346 Lintermans, M., and Raadik, T. 2003. Local eradication of trout from streams using  
 rotenone: the Australian experience. *In* Proceedings of a workshop entitled  
 1348 "Managing invasive freshwater fish in New Zealand", Hamilton, New Zealand, 10-  
 12 May 2001. *Hosted* Department of Conservation, New Zealand. pp. 95-111.
- 1350 Lintermans, M., and Rutzou, T. 1990. Removal of feral fish from artificial ponds in the  
 Australian National Botanic Gardens. Australian Capital Territory Parks and  
 1352 Conservation Service Wildlife Unit, Internal Report 90/12.
- Lozano-Vilano, M.D.L., Contreras-Balderas, A.J., and Garcia-Ramirez, M.E. 2006.  
 1354 Eradication of spotted jewelfish, *Hemichromis guttatus*, from Poza San Jose del  
 Anteojo, Cuatro Cienegas Bolson, Coahuila, Mexico. Southwestern Nat. **51**(4):553-  
 1356 555. doi:10.1894/0038-4909(2006)51[553:EOSJHG]2.0.CO;2.
- Ludwig Jr, H.R., and Leitch, J.A. 1996. Interbasin transfer of aquatic biota via anglers'  
 1358 bait buckets. Fisheries. **21**(7):14-18.
- MacNamara, R., Glover, D., Garvey, J., Bouska, W., and Irons, K. 2016. Bigheaded carps  
 1360 (*Hypophthalmichthys* spp.) at the edge of their invaded range: using hydroacoustics  
 to assess population parameters and the efficacy of harvest as a control strategy in a

- 1362 large North American river. Biol. Invasions. **18**(11):3293-3307.  
doi:10.1007/s10530-016-1220-4.
- 1364 Marking, L.L., Bills, T.D., Rach, J.J., and Grabowski, S.J. 1983. Chemical control of fish  
and fish eggs in The Garrison Diversion Unit, North Dakota. N. Am. J. Fish.  
1366 Manage. **3**(4):410-418. doi:10.1577/1548-8659(1983)3<410:CCOFAF>2.0.CO;2
- Marks, J.C., Haden, G.A., O'Neill, M., and Pace, C. 2010. Effects of flow restoration and  
1368 exotic species removal on recovery of native fish: lessons from a dam  
decommissioning. Restor. Ecol. **18**(6):934-943. doi:10.1111/j.1526-  
1370 100X.2009.00574.x.
- Meffe, G.K. 1983. Attempted chemical renovation of an Arizona spring brook for  
1372 management of the endangered Sonoran topminnow. N. Am. J. Fish. Manage.  
**3**(3):315-321. doi:10.1577/1548-8659(1983)3<315:ACROAA>2.0.CO;2.
- 1374 Meronek, T.G., Bouchard, P.M., Buckner, E.R., Burri, T.M., Demmerly, K.K., Hatleli,  
D.C., Klumb, R.A., Schmidt, S.H., and Coble, D.W. 1996. A review of fish control  
1376 projects. N. Am. J. Fish. Manage. **16**(1):63-74. doi:10.1577/1548-  
8675(1996)016<0063:AROFCP>2.3.CO;2.
- 1378 Meyer, K.A., Lamansky, J.A. Jr, and Schill, D.J. 2006. Evaluation of an unsuccessful  
brook trout electrofishing removal project in a small Rocky Mountain stream. N.  
1380 Am. J. Fish. Manage. **26**(4):849-860. doi:10.1577/M05-110.1.
- Michaels, N.N. 2011. Biomanipulation of the largemouth bass *Micropterus salmoides*  
1382 population to control invasive species and eutrophication at the Nature  
Conservancy's Emiquon Preserve. M.Sc. thesis, Western Illinois University,  
1384 Macomb, IL.

- Molony, B., Beatty, S.J., Bird, C., and Nguyen, V. 2005. Mitigation of the negative  
 1386 impacts on biodiversity and fisheries values of the refurbishment of Waroona Dam,  
 south-western Australia. Final report for the Water Corporation of Western  
 1388 Australia. Fisheries Research Contract Report No. 12. Department of Fisheries,  
 Western Australia.
- 1390 Neilson, K., Kelleher, R., Barnes, G., Speirs, D., and Kelly, J. 2004. Use of fine-mesh  
 monofilament gill nets for the removal of rudd (*Scardinius erythrophthalmus*) from  
 1392 a small lake complex in Waikato, New Zealand. New Zeal. J. Mar. Fresh.  
**38**(3):525-539. doi:10.1080/00288330.2004.9517258.
- 1394 O’Leary, B.C., Kvist, K., Bayliss, H.R., Derroire, G., Healey, J.R., Hughes, K,  
 Kleinschroth, F., Sciberras, M., Woodcock, P. and Pullin, A.S. 2016. The reliability  
 1396 of evidence review methodology in environmental science and conservation.  
 Environ. Sci. Policy. **64**:75-82. doi:[10.1016/j.envsci.2016.06.012](https://doi.org/10.1016/j.envsci.2016.06.012).
- 1398 Pacas, C., and Taylor, M.K. 2015. Nonchemical eradication of an introduced trout from a  
 headwater complex in Banff National Park, Canada. N. Am. J. Fish. Manage.  
 1400 **35**(4):748-754. doi:10.1080/02755947.2015.1043412.
- Padilla, D.K., and Williams, S.L. 2004. Beyond ballast water: aquarium and ornamental  
 1402 trades as sources of invasive species in aquatic ecosystems. Front. Ecol. Environ.  
**2**(3):131-138. doi:10.1890/1540-9295(2004)002[0131:BBWAAO]2.0.CO;2.
- 1404 Parker, B.R., Schindler, D.W., Donald, D.B., and Anderson, R.S. 2001. The effects of  
 stocking and removal of a nonnative salmonid on the plankton of an alpine  
 1406 lake. Ecosystems. **4**(4):334-345. doi:10.1890/1540-  
 9295(2004)002[0131:BBWAAO]2.0.CO;2.

- 1408 Paul, A.J., Post, J.R., and Stelfox, J.D. 2003. Can anglers influence the abundance of  
native and nonnative salmonids in a stream from the Canadian Rocky Mountains?  
1410 N. Am. J. Fish. Manage. **23**(1):109-119. doi:10.1577/1548-  
8675(2003)023<0109:CAITAO>2.0.CO;2.
- 1412 Peterson, D.P., Rieman, B.E., Dunham, J.B., Fausch, K.D., Young, M.K. 2008. Analysis  
of trade-offs between threats of invasion by nonnative trout brook trout (*Salvelinus*  
1414 *fontinalis*) and intentional isolation for native westslope cutthroat trout  
(*Oncorhynchus clarkii lewisi*). Can. J. Fish. Aquat. Sci. **65**(4):557-573.  
1416 doi:10.1139/F07-184.
- Pimentel, D., Zuniga, R., and Morrison, D. 2005. Update on the environmental and  
1418 economic costs associated with alien-invasive species in the United States. Ecol.  
Econom. **52**(3):273-288. doi:10.1016/j.ecolecon.2004.10.002.
- 1420 Propst, D.L., Gido, K.B., Whitney, J.E., Gilbert, E.I., Pilger, T.J., Monié, A.M., Paroz,  
Y.M., Wick, J.M., Monzingo J.A., and Myers D.M. 2015. Efficacy of mechanically  
1422 removing nonnative predators from a desert stream. River Res. Appl. **31**(6):692-  
703. doi:10.1002/rra.2768.
- 1424 Pullin, A.S., and Stewart, G.B. 2006. Guidelines for systematic review in conservation  
and environmental management. Conserv. Biol. **20**(6):1647-56. doi:10.1111/j.1523-  
1426 1739.2006.00485.x.
- Ramstead, K.M., Allen, J.A., and Springer, A.E. 2012. Have wet meadow restoration  
1428 projects in the Southwestern U.S. been effective in restoring geomorphology,  
hydrology, soils, and plant species composition? Environ. Evid. **1**:11.  
1430 doi:10.1186/2047-2382-1-11.

- Rayner, T.S., and Creese, R.G. 2006. A review of rotenone use for the control of non-  
 1432 indigenous fish in Australian fresh waters, and an attempted eradication of the  
 noxious fish, *Phalloceros caudimaculatus*. New Zeal. J. Mar. Fresh. **40**(3):477-486.  
 1434 doi:10.1080/00288330.2006.9517437.
- Ricciardi, A., and MacIsaac, H.J. 2011. Impacts of biological invasions on freshwater  
 1436 ecosystems. *In Fifty Years of Invasion Ecology: The Legacy of Charles Elton.*  
*Edited by* D.M. Richardson. Blackwell Publishing Ltd, New Jersey, USA. pp. 211-  
 1438 224.
- Rinne, J.N., and Turner, P.R. 1991. Reclamation and alteration as management  
 1440 techniques, and a review of methodology in stream renovation. *In Battle against*  
 extinction: native fish management in the American West. *Edited by* W.L.  
 1442 Minckley and J.E. Deacon. The University of Arizona Press, Tucson, AZ. pp.219-  
 244.
- 1444 Roberts, P.D., Stewart, G.B., and Pullin, A.S. 2006. Are review articles a reliable source  
 of evidence to support conservation and environmental management? A  
 1446 comparison with medicine. Biol. Conserv. **132**(4):409-423.  
 doi:[10.1016/j.biocon.2006.04.034](https://doi.org/10.1016/j.biocon.2006.04.034).
- 1448 Rowe, D.K. 2001. Rotenone-based approaches to pest fish control in New Zealand.  
 Managing Invasive Freshwater Fish in New Zealand.
- 1450 Ruiz, G.M., Carlton, J.T., Grosholz, E.D., and Hines, A.H. 1997. Global invasions of  
 marine and estuarine habitats by non-indigenous species: mechanisms, extent, and  
 1452 consequences. Amer. Zool. **37**(6):621-632. doi:10.1093/icb/37.6.621.



- Sala, O.E., Chapin, F.S., Armesto, J.J., Berlow, E., Bloomfield, J., and Dirzo, R., Huber-  
 1454 Sanwald, E., Huenneke, L.F., Jackson, R.B., Kinzig, A., Leemans, R., Lodge,  
 D.M., Mooney, H.A., Oesterheld, M., Poff, N.L., Sykes, M.T., Walker,  
 1456 B.H., Walker, M., and Wall, D.H. 2000. Biodiversity - global biodiversity scenarios  
 for the year 2100. *Science*. **287**:1770-1774. doi:10.1126/science.287.5459.1770.
- 1458 Saunders, W.C., Budy, P., Thiede, G.P. 2015. Demographic changes following  
 mechanical removal of exotic brown trout in an Intermountain West (USA), high-  
 1460 elevation stream. *Ecol. Freshw. Fish.* **24**(2):252-263. doi:10.1111/eff.12143.
- Schill, D.J., Heindel, J.A., Campbell, M.R., Meyer, K.A., and Mamer, E.R.J.M. 2016.  
 1462 Production of a YY male brook trout broodstock for potential eradication of  
 undesired brook trout populations. *N. Am. J. Aquacult.* **78**(1):72-83.  
 1464 doi:10.1080/15222055.2015.1100149.
- Schuytema, G. 1977. Biological Control of Aquatic Nuisances: a review. U.S.  
 1466 Environmental Protection Agency, Washington, D.C. Publ. EPA/600/3-77/084  
 (NTIS PB273264).
- 1468 Scoppettone, G.G., Rissler, P.H., Shea, S.P., and Somer, W. 2012. Effect of brook trout  
 removal from a spawning stream on an adfluvial population of Lahontan cutthroat  
 1470 trout. *N. Am. J. Fish. Manage.* **32**(3):586-596. doi:10.1080/02755947.2012.675958.
- Siefkes, M.J. 2017. Use of physiological knowledge to control the invasive sea lamprey  
 1472 (*Petromyzon marinus*) in the Laurentian Great Lakes. *Conserv. Physiol.* **5**(1):1-18.  
 doi:10.1093/conphys/cox031.

- 1474 Sih, A., Cote, J., Evans, M., Fogarty, S., and Pruitt, J. 2012. Ecological implications of  
behavioural syndromes. *Ecol. Lett.* **15**(3):278-289. doi: [10.1111/j.1461-](https://doi.org/10.1111/j.1461-0248.2011.01731.x)  
1476 [0248.2011.01731.x](https://doi.org/10.1111/j.1461-0248.2011.01731.x).
- Simberloff, D., Martin, J., Genovesi, P., Maris, V., Wardle, D.A., Aronson, J.,  
1478 Courchamo, F., Galil B., Garcie-Berthou, E., Pascal M., Pysek, P., Sousa, R.,  
Tabacchi, E. and Vila, M. 2013. Impacts of biological invasions: what's what and  
1480 the way forward. *Trends Ecol. Evolut.* **28**(1):58-66. doi:10.1016/j.tree.2012.07.013.
- Smith, P.A., Leah, R.T., and Eaton, J.W. 1996. Removal of pikeperch (*Stizostedion*  
1482 *luciperca*) from a British canal as a management technique to reduce impact on  
prey fish populations. *Ann. Zoo. Fenn.* **33**(3):537-545.
- 1484 Sorensen, P.W. 2015. Applications of pheromones in invasive fish control and fishery  
conservation. *In* Fish pheromones and related cues. *Edited by* P.W. Sorensen, and  
1486 B.D. Wisenden. pp.255-268. doi:10.1002/9781118794739.ch12.
- Swanson, R.J. 1971. Progress report on Smelt eradication at Pasha Lake 1970.  
1488 Unpublished report.
- Syslo, J.M., Guy, C.S., Bigelow, P., Doepke, P.D., Ertel, B.D., and Koel, T.M. 2011.  
1490 Response of non-native lake trout (*Salvelinus namaycush*) to 15 years of harvest in  
Yellowstone Lake, Yellowstone National Park. *Can. J. Fish. Aquat. Sci.*  
1492 **68**(12):2132-2145. doi:10.1139/f2011-122.
- Syslo, J.M., Guy, C.S., and Cox, B.S. 2013. Comparison of harvest scenarios for the cost-  
1494 effective suppression of lake trout in Swan Lake, Montana. *N. Am. J. Fish.*  
Manage. **33**(6):1079-1090. doi:10.1080/02755947.2013.824935.

- 1496 Thompson, P.D., and Rahel, F.J. 1996. Evaluation of depletion-removal electrofishing of  
brook trout in small Rocky Mountain streams. N. Am. J. Fish. Manage. **16**(2):332-  
1498 339. doi:10.1577/1548-8675(1996)016<0332:EODREO>2.3.CO;2.
- Thuesen, P.A., Russell, D.J., Thomson, F.E., Pearce, M.G., Vallance, T.D., and Hogan,  
1500 A.E. 2011. An evaluation of electrofishing as a control measure for an invasive  
tilapia (*Oreochromis mossambicus*) population in northern Australia. Mar.  
1502 Freshwater Res. **62**(2):110-118. doi:10.1071/MF10057.
- Trammel, M., Meisner, S., and Speas, D.W. 2004. Nonnative cyprinid removal in the  
1504 lower Green and Colorado rivers, Utah. Utah Division of Wildlife Resources, Salt  
Lake City, UT.
- 1506 Vander Zanden, M.J., and Olden, J.D. 2008. A management framework for preventing  
the secondary spread of aquatic invasive species. Can. J. Fish. Aquat. Sci.  
1508 **65**(7):1512-1522. doi:10.1139/F08-099.
- Varley, J.D., and Schullery P. 1995. The Yellowstone Lake crisis: confronting a lake  
1510 trout invasion. National Park Service, Yellowstone Center for Resources,  
Yellowstone National Park, Wyoming.
- 1512 Vinson, M.R., Dinger, E.C., and Vinson, D.K. 2010. Piscicides and invertebrates: after 70  
years, does anyone really know? Fisheries. **35**(2):61-71. doi:10.1577/1548-8446-  
1514 35.2.61.
- Vitousek, P.M., Mooney, H.A., Lubchenco, J., and Melillo, J.M. 1997. Human  
1516 domination of Earth's ecosystems. Science. **277**:494-499.  
doi:10.1126/science.277.5325.494.

- 1518 Ward, A., Robinson, J., and Wilson, R.B. 2008. Management of a cutthroat trout predator  
to control Utah chub in a high-use sport fishery. *Am. Fish. S.* **62**:595-608.
- 1520 Wydoski, R.S., and Wiley, R.W. 1999. Management of undesirable fish species. *In* Inland  
fisheries management in North America. 2nd ed. *Edited by* C.C. Kohler and W.A.  
Hubert. *Am. Fish. Soc*, Bethesda, Maryland. pp.403-430.

## 1524 Tables

1526 **Table 1.** Critical appraisal tool for study validity assessment. Reviewers provided a rating  
of high, medium, low, or very low for each of the specific data quality features. BA:  
Before-After; CI: Control-Impact; BACI: Before-After-Control-Impact.

Category	Bias and generic data quality features	Specific data quality features	Design of assessed study	Score	Validity
1	Selection and performance bias: study design	Design (i.e., well-controlled)	BACI		High
			BA, CI, or Incomplete BACI		Medium
		Temporal repetition	Continuous Before–after (BA) time series (>1 replicates before and after)	25	
			Interrupted BA time series (>1 replicates before and after but not consecutive)	20	
			BA comparison (1 before, >1 after)	15	
			BA comparison (>1 before, 1 after)	12	
			BA comparison (1 before, 1 after)	10	
			Deficient BA comparison	2	
			No BA comparison	0	
		Spatial repetition	Site comparison/control-impact (CI) (>1 replicates control and impact)	25	
			Site comparison/control-impact (CI) (1 control, >1 impact)	15	
			Site comparison/control-impact (CI) (>1 control, 1 impact)	12	
			Site comparison/control-impact (CI) (1 control, 1 impact)	10	
			Deficient CI comparison (e.g. control-data from archives or not from the same period)	2	
			No CI comparison	0	
Sum temporal and spatial repetition score =					
>15/50				High	
12-15/50				Medium	

				10/50 <10	Low very low
2	Assessment bias: measurement of outcome	Measured outcome	Quantitative		High
			Quantitative approximations (estimates)		Medium
			Semi-quantitative		Low
			Qualitative		Low
		Application coverage	Intervention was applied at an appropriate spatial and temporal scale relative to target species/waterbody		High
			Intervention was not applied at an appropriate spatial and temporal scale relative to target species/waterbody		Low
			Lacking sufficient information to judge		Low
3	Selection and Performance bias: baseline comparison	Habitat type	Intervention and comparator sites homogenous i.e. similar at baseline		High
			Intervention and comparator sites moderately comparable with respect to habitat characteristics		Medium
			Intervention and comparator sites hardly comparable due to different habitat		Low
			Lacking sufficient information to judge		Low
			N/A if BA design and before measurement taken immediately prior to eradication treatment		
		Other confounding environmental factors	Intervention and comparator sites homogenous		High
			Intervention and comparator sites moderately comparable with respect to confounding factors		Medium
			Intervention and comparator sites hardly comparable with respect to confounding factors		Low
			Lacking sufficient information to judge		Low
			N/A if BA design and before measurement taken immediately prior to eradication treatment		

1528 **Note:** Deficient BA comparison: (1) before-data is not from the same site(s); (2) >5 years  
1530 between before or after replicates; or (3) when there is only 1 before or after replicate and  
that replicate is >5 years either prior to or following intervention.

1532

1534

1536

1538

1540

1542

**Table 2.** Criteria for rating intervention(s) effectiveness aimed at eradication and/or population control of non-native fish and respective rating.

<b>Criteria for rating intervention(s) effectiveness when the goal was:</b>		<b>Effectiveness rating</b>
<b>Eradication</b>	<b>Population control</b>	
Evidence exists to conclude that the intervention(s) was successful in eradicating or likely eradicating a non-native fish by comparison of quantitative data from the comparator group and the intervention group, or stated by author that a successful eradication or likely eradication had occurred.	Evidence exists to conclude that the intervention(s) was successful in reducing non-native fish population size (e.g., abundance, density, biomass) by comparison of quantitative data from the comparator group and the intervention group, or stated by author that a successful reduction of non-native fish population size had occurred.	Effective
Evidence exists to conclude that the intervention(s) was successful in eradicating or likely eradicating a non-native fish by comparison of quantitative data, or stated by authors that a successful eradication or likely eradication had occurred but: (1) only in some, and not all treated waterbodies; (2) a non-native was known (or thought) to be re-introduced illegally after treatment, or (3) the project was still on-going.	Evidence exists to conclude that the intervention(s) was successful in reducing non-native fish population size (e.g., abundance, density, biomass) by comparison of quantitative data from the comparator group and the intervention group, or stated by author that a successful reduction of non-native fish population size had occurred but: (1) the project was still on-going; (2) only for a particular size class, suggesting subsequent removal treatments were needed to sustain low population size; (3) only in some, and not all treated waterbodies, or (4) the	Partly effective

	reduction in abundance was only initial, being followed by compensatory reproduction of mature fish that survived removal efforts or immigration and recruitment pulses soon after treatment.	
Evidence exists to conclude that the intervention(s) was not successful in eradicating a non-native fish by comparison of quantitative data from the comparator group and the intervention group, or stated by author that eradication had not occurred.	Evidence exists to conclude that the intervention(s) was not successful in reducing non-native fish population size (e.g., abundance, density, biomass) by comparison of quantitative data from the comparator group and the intervention group, or stated by author that a successful reduction of non-native fish population size had not occurred (i.e., there was either no change in population size or an increase in non-native fish population size with an applied intervention).	Ineffective

---

1546

1548

1550

1552

1554

1556

1558

1560 **Table 3.** Study validity of the included removal projects. BA: Before-After; CI: Control-  
Impact; BACI: Before-After-Control-Impact.

	no. of projects
Very low	
Temporal repetition: Deficient BA comparison	22
Low or unclear	
Study design: Sum temporal and spatial repetition score (=10/50)	28
Measurement of outcome: Semi-quantitative or qualitative	52
Application coverage: Intervention was not applied at an appropriate spatial and temporal scale relative to target species/waterbody	3
Application coverage: Lacking sufficient information to judge	33
Baseline comparison: Intervention and comparator sites hardly comparable with respect to confounding factors	1
Baseline comparison: Lacking information to judge for either	5
Medium	
Study design: Well-controlled design (e.g., BA, CI, or Incomplete BACI design)	21
Study design: Sum temporal and spatial repetition score (=12-15/50)	12
Measurement of outcome: Quantitative approximations	11
Baseline comparison: Intervention and comparator sites moderately comparable with respect to habitat	2
Baseline comparison: Intervention and comparator sites hardly comparable with respect to confounding factors	1

1562 Note, the evidence for some projects has been assigned low or unclear, or medium study  
1564 validity (i.e., high or medium susceptibility to bias) based on a combination of the data  
quality features.

1566

1568



**Table 4.** Number of cases of each intervention type within each intervention category in relation to the stated goal(s) of the study. Note, a data set could have >1 cases if >1 intervention types were applied, either from the same or different intervention category. Eradication/Population control: the stated goal was either eradication or population size control.

	Eradication	Population control	Eradication/ Population control	Total
<b>Physical</b>				
Passive netting	22	20	9	51
Active netting	3	8	1	12
Angling	1	3		4
Electrofishing	20	47	9	76
Unknown	1			1
<b>Harvest</b>				
Passive/Active netting		6		6
Angling	2	3	1	6
<b>Chemical</b>				
Rotenone	37	2	1	40
Antimycin	11			11
Other	6	2		8
Unknown	1			1
<b>Biological</b>				
Predator control	2	2	1	5
<b>Environmental</b>				
Dewatering	5	1	1	7
<b>Other</b>				
Explosives			1	1

1586

1588

1590

1592 **Figure captions**

**Fig. 1.** Results of literature search and study selection process showing the final number  
 1594 of studies included in the review synthesis. See Table S2 for details on exclusion  
 categories.

1596 **Fig. 2.** Year of publication of the 95 primary study sources.

**Fig. 3.** Percentage of the total number of removal projects within a given time period in  
 1598 relation to study validity. Number of removal projects per time period in brackets.

**Fig. 4.** Number of included data sets per country in relation to the stated goal(s) of the  
 1600 project. Eradication/control: the stated goal was either eradication or population size  
 control.

1602 **Fig. 5.** Percentage of data sets in relation to the number of main interventions applied for  
 removal of non-native fish.

1604 **Fig. 6.** The number of included data sets per intervention category used alone (i.e., no  
 other main interventions were used) to either eradicate or control population size of a  
 1606 non-native fish species in relation to the effectiveness rating and study validity.

**Appendix**

1608     **Table A1.** List of included primary study sources along with article ID. No. of data sets  
per study: an article could have (1) data for more than one non-native fish species; (2)  
1610     evaluated different removal measure in different waterbodies.

## Supplementary material

1612

### **er-2018-0049.R1suppla**

1614 **Text S1.** Variances between search outlined in the review protocol and the systematic  
review.

1616 **Text S2.** Description of database and search engine literature searches.

**Text S3.** List of specialist organization websites searched.

1618 **Text S4.** Additional methods.

### **er-2018-0049.R1supplb**

1622 **Table S1.** List of relevant reviews hand searched to identify relevant articles that were not  
found using the search strategy.

1624

**Table S2.** List of articles excluded on the basis of full-text assessment and reasons for  
1626 exclusion.

1628 **Table S3.** List of primary study sources for the included removal studies on the basis of  
full-text assessments, along with supplementary articles, that were selected for critical  
1630 appraisal/data extraction.

1632 **er-2018-0049.R1supple**

**Table S4.** Study validity assessments.

1634

**er-2018-0049.R1suppld**

1636 **Table S5.** Data extraction sheet.

1638 **er-2018-0049.R1supple**

**Table S6.** Number of data sets for each targeted non-native fish species for the North

1640 American countries in relation to the stated goal of the project.

1642 **Table S7.** Number of data sets for each targeted non-native fish species in Europe,  
Africa, Australia and New Zealand in relation to the stated goal of the project.

1644

**Table S8.** Summary characteristics and results of studies implementing antimycin alone

1646 for eradication of a non-native fish species.

1648 **Table S9.** Summary characteristics and results of studies implementing rotenone alone  
for eradication of a non-native fish species.

1650

**Table S10.** Summary characteristics and results of studies implementing electrofishing

1652 alone for eradication of a non-native fish species.

**Table S11.** Summary characteristics and results of studies implementing passive netting/trapping alone for eradication of a non-native fish species.

**Table S12.** Summary characteristics and results of studies implementing electrofishing alone for population control of a non-native fish species.

**Table S13.** Summary characteristics and results of studies implementing passive or active netting alone for population control of a non-native fish species.

**Table S14.** Summary characteristics and results of studies implementing combinations of physical removal measures for eradication of a non-native fish species.

**Table S15.** Summary characteristics and results of studies implementing combinations of physical removal measures for population size control of a non-native fish species.

**Table S16.** Summary characteristics and results of studies implementing various combinations of removal measures for population control (POPLN) or eradication (ERAD) of a non-native fish species.

**er-2018-0049.R1supplf**

**Fig. S1.** The availability of pre-, during- and post-removal outcome data from the included studies from Oceania, Africa, and Europe.

1678     **Fig. S2.** The availability of pre-, during- and post-removal outcome data from the  
included North American studies.

1680

**Fig. S3.** The availability of pre-, during- and post-eradication/control outcome data from  
1682     included projects for more American studies (continued from Fig. S2).

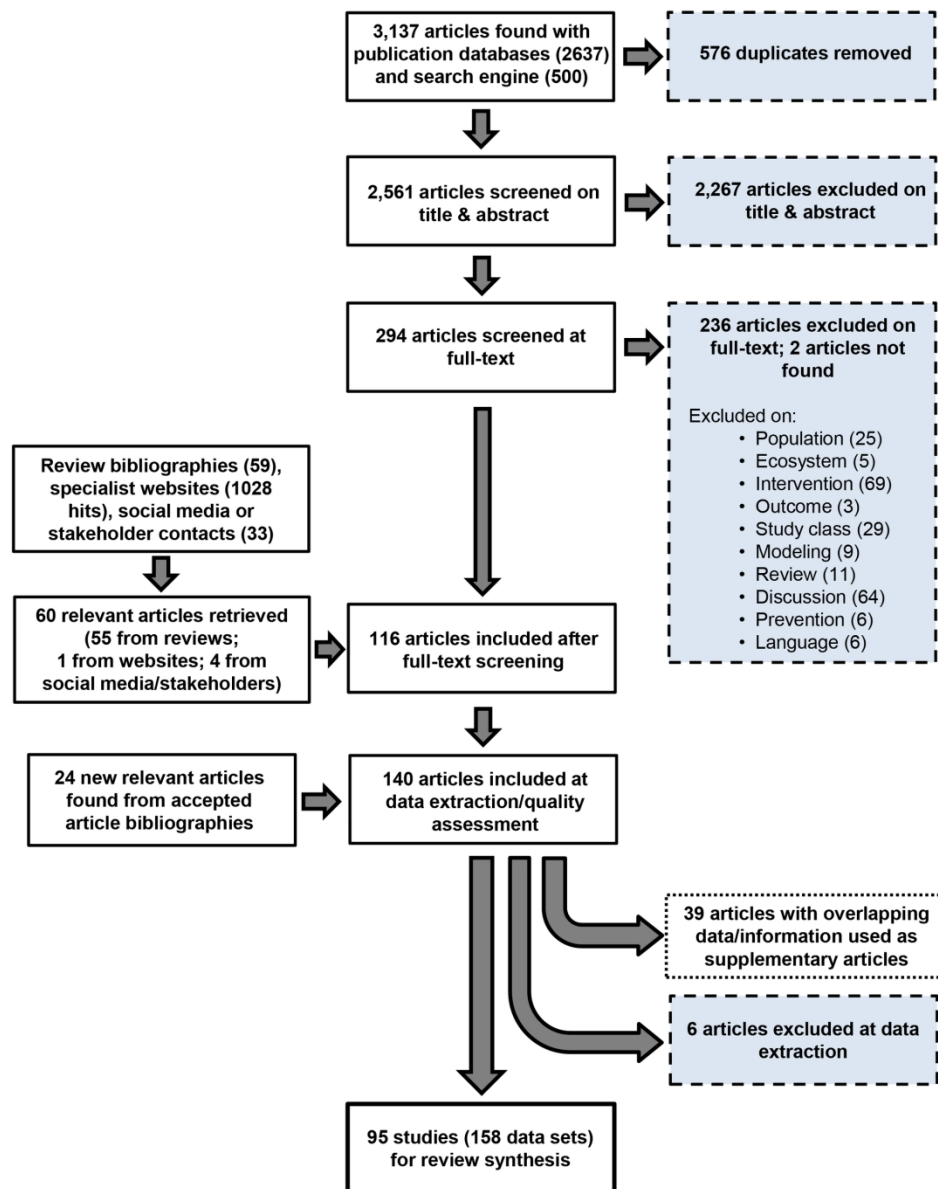


Fig. 1. Results of literature search and study selection process showing the final number of studies included in the review synthesis. See Table S2 for details on exclusion categories.

177x221mm (300 x 300 DPI)



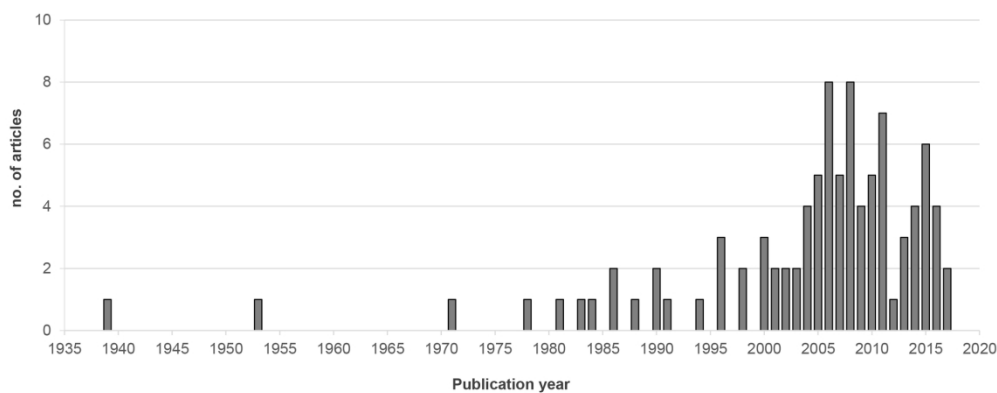


Fig. 2. Year of publication of the 95 primary study sources.

182x73mm (300 x 300 DPI)

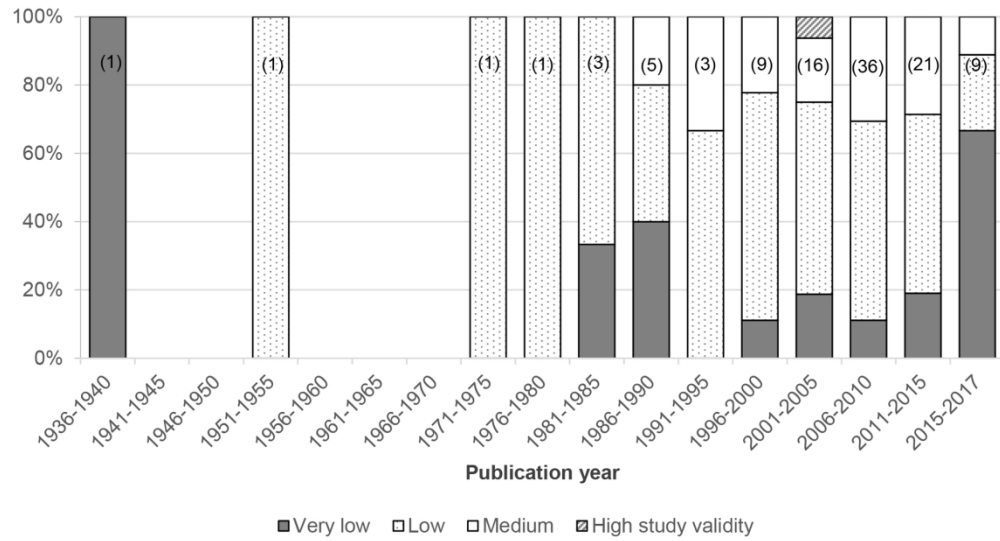


Fig. 3. Percentage of the total number of removal projects within a given time period in relation to study validity. Number of removal projects per time period in brackets.

86x47mm (600 x 600 DPI)

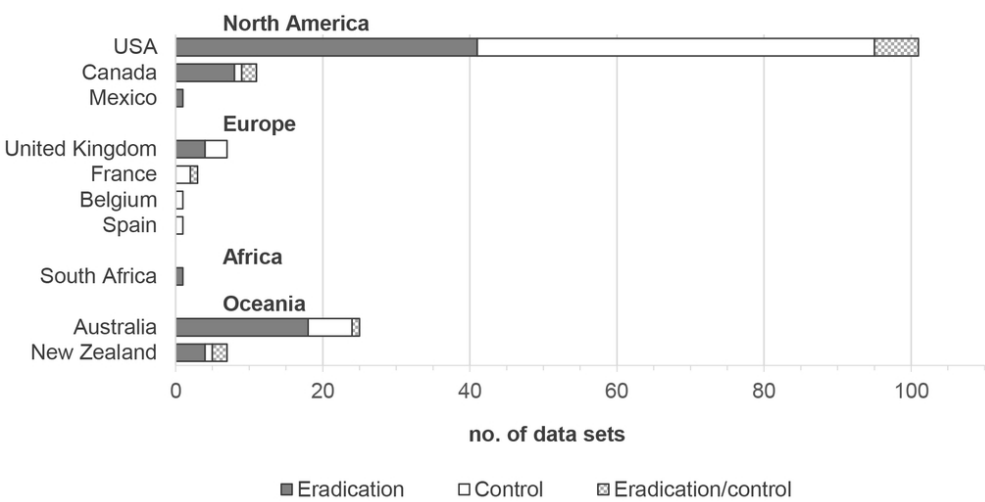


Fig. 4. Number of included data sets per country in relation to the stated goal(s) of the project.  
Eradication/control: the stated goal was either eradication or population size control.

86x43mm (300 x 300 DPI)

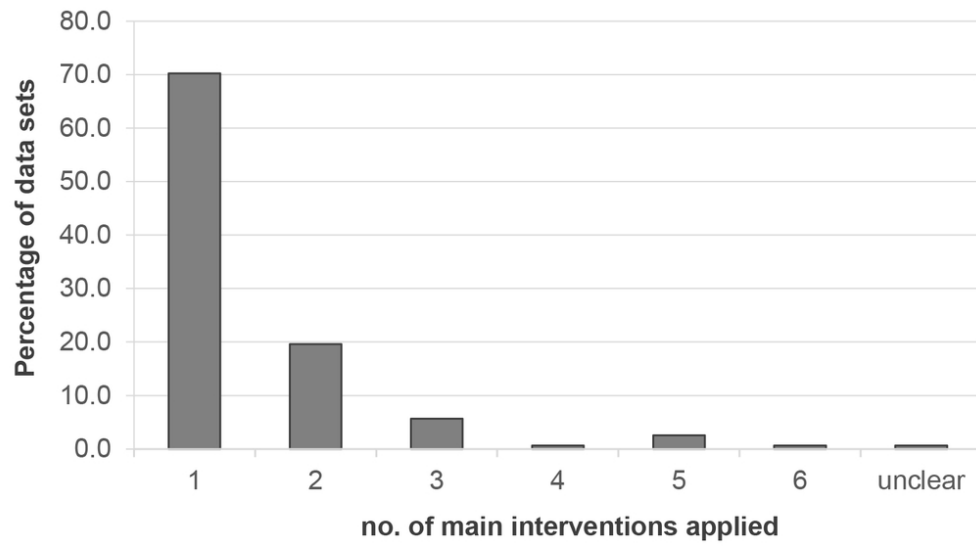


Fig. 5. Percentage of data sets in relation to the number of main interventions applied for removal of non-native fish.

86x47mm (300 x 300 DPI)




Fig. 6. The number of included data sets per intervention category used alone (i.e., no other main interventions were used) to either eradicate or control population size of a non-native fish species in relation to the effectiveness rating and study validity.

126x236mm (300 x 300 DPI)

## Appendix

- 2 **Table A1.** List of included primary study sources along with article ID. No. of data sets per study: an article could have (1) data for more than one non-native fish species; (2)
- 4 evaluated different removal measure in different waterbodies.

ID	Primary study source citation	No. of data sets per study
1	Lintermans, M., and Rutzou, T. 1990. Removal of feral fish from artificial ponds in the Australian National Botanic Gardens. Australian Capital Territory Parks and Conservation Service Wildlife Unit, Internal Report 90/12.	3
2	Lintermans, M., and Bourne, C. 2011. Keeping diseases and ferals out of Cotter Reservoir. Presentation to the Australian Society for Fish Biology annual conference, July 2011.	2
3	Lintermans, M. 2000. Recolonization by the mountain galaxias <i>Galaxias olidus</i> of a montane stream after the eradication of rainbow trout <i>Oncorhynchus mykiss</i> . Mar. Freshwater. Res. <b>51</b> (8):799-804.	1
4	Lintermans, M., and Raadik, T. 2003. Local eradication of trout from streams using rotenone: the Australian experience. <i>In</i> Proceedings of a workshop entitled "Managing invasive freshwater fish in New Zealand", Hamilton, New Zealand, 10-12 May 2001. Hosted Department of Conservation, New Zealand. pp. 95-111.	1
5	Pinto, L., Chandrasena, N., Pera, J., Hawkins, P., Eccles, D., and Sim, R. 2005. Managing invasive carp ( <i>Cyprinus carpio</i> L.) for habitat enhancement at Botany Wetlands, Australia. Aquat. Conserv. <b>15</b> (5):447-462.	2
6	O'Meara, J., and Darcovich, K. 2008. Gambusia control through the manipulation of water levels in Narawang Wetland, Sydney Olympic Park 2003–2005. Aust. Zool. <b>34</b> (3):285–290.	1
7	Rayner, T.S., and Creese, R.G. 2006. A review of rotenone use for the control of non-indigenous fish in Australian fresh waters, and an attempted eradication of the noxious fish, <i>Phalloceros caudimaculatus</i> . New. Zeal. J. Mar. Fresh. <b>40</b> (3):477-486.	1
8	Burchmore, J., Faragher, R., and Thorncraft, G. 1990. Occurrence of the introduced oriental weatherloach ( <i>Misgurnus anguillicaudatus</i> ) in the Wingecarribee River, New South Wales. <i>In</i> Introduced and translocated fishes and their ecological effect. Edited by D.A. Pollard. Australian Government Publishing Service, Canberra. pp 38–46.	1
9	Pearce, M.G., Perna, C., and Hedge, S. 2009. Survey of Eureka Creek and Walsh River fish community following the removal of tilapia using rotenone. Queensland Primary Industries and Fisheries, Brisbane.	1
10	Thuesen, P.A., Russell, D.J., Thomson, F.E., Pearce, M.G., Vallance, T.D., and Hogan, A.E. 2011. An evaluation of electrofishing as a control measure for an invasive tilapia ( <i>Oreochromis mossambicus</i> ) population in northern Australia. Mar. Freshwater. Res. <b>62</b> (2):110-118.	1

- 11 Arthington, A.H., McKay, R.J., Russell, D.J., and Milton, D.A. 1984. Occurrence of the introduced cichlid *Oreochromis mossambicus* (Peters) in Queensland. Mar. Freshwater. Res. **35**(2):267-272. 1
- 12 Hall, D.A. 1988. The eradication of European carp and goldfish from the Leigh Creek Retention Dam. Safish 12:15–16. 2
- 13 Jarvis, D. 1998. New life for Brushy Lagoon. On the Rise: Inland Fisheries Commission Newsletter. **27**(1):4-5. 1
- 14 Diggle, J., Day, J., and Bax, N. 2004. Eradicating European carp from Tasmania and implications for national European carp eradication. Moonah Tasmania, Australia: Inland Fisheries Service. 2000/182. 1
- 15 Donkers, P., Patil, J.G., Wisniewski, C., and Diggle, J.E. 2012. Validation of mark-recapture population estimates for invasive common carp, *Cyprinus carpio*, in Lake Crescent, Tasmania. J. Appl. Ichthyol. **28**(1):7-14. 1
- 16 Inland Fisheries Service. 2005. Inland Fisheries Service Annual Report 2004-05. Inland Fisheries Service, Moonah, Tasmania. 1
- 17 Morgan, D.L., and Beatty, S.J. 2006b. Re-establishment of native freshwater fishes in Bull Creek. Report prepared for Melville City Council. Centre for Fish and Fisheries Research, Murdoch University, Murdoch, Western Australia. 1
- 18 Molony, B., Beatty, S.J., Bird, C., and Nguyen V. 2005. Mitigation of the negative impacts on biodiversity and fisheries values of the refurbishment of Waroona Dam, south-western Australia. Final report for the Water Corporation of Western Australia. Fisheries Research Contract Report No. 12. Department of Fisheries, Western Australia. 1
- 19 Beatty, S.J., and Morgan, D.L. 2017. Rapid proliferation of an endemic galaxiid following eradication of an alien piscivore (*Perca fluviatilis*) from a reservoir. J. Fish. Biol. **90**(3):1090-1097. 1
- 20 Morgan, D.A., and Beatty, S.J. 2006a. Overview of the feral goldfish control programme in the Vasse River, Western Australia: 2004–2006. Report to the GeoCatch. Centre for Fish and Fisheries Research, Murdoch University, Murdoch, Western Australia. 1
- 21 Louette, G., and Declerck, S. 2006. Assessment and control of non-indigenous brown bullhead *Ameiurus nebulosus* populations using fyke nets in shallow ponds. J. Fish. Biol. **68**(2):522-531. 1
- 22 Parker, B.R., Schindler, D.W., Donald, D.B., and Anderson, R.S. 2001. The effects of stocking and removal of a nonnative salmonid on the plankton of an alpine lake. Ecosystems. **4**(4):334-345. 1
- 23 Earle, J.E., and Lajeunesse, B.L. 2007. Evaluation of a brook trout removal project to establish westslope cutthroat trout in Canmore Creek, Alberta. In Proceedings of Wild Trout IX symposium: Sustaining wild trout in a changing world, West Yellowstone, MT, 9-12 October 2007. Edited by Bob Carline and Carol LoSapio. pp. 9-12. 1
- 24 Pacas, C., and Taylor, M.K. 2015. Nonchemical eradication of an introduced trout from a headwater complex in Banff National Park, Canada. N. Am. J. Fish. Manag. **35**(4):748-754. 2
- 25 Earle, J.E., Paul, A.J., and Stelfox, J.D. 2010. Quirk Creek population estimates and one-pass electrofishing removal of brook trout–2009. Fish and Wildlife Division, Alberta Sustainable Resource Development, Cochrane, Alberta. Unpublished report. 1
- 26 Davis, C. 2011. Haha Lake Northern Pike Control. Ministry of Forests, Lands, and Natural Resource Operations. 1

- 27 Connell, C.B., B.L. Dubee, and P.J. Cronin. 2002. Using rotenone to eradicate chain pickerel, *Esox niger*, from Despres Lake, New Brunswick, Canada. NB DNRE Fisheries Management Report. 2002-01-E. 1
- 28 Hooper, W.C., and Gilbert, J.C. 1978. Goldfish eradication, standing crop estimates of fishes and fisheries management recommendations for a small, mesotrophic New Brunswick lake. Fisheries Management Report No. 6. Fish and Wildlife Branch, Department of Natural Resources, Fredericton, NB, Canada. 1
- 29 [DFO] Department of Fisheries and Oceans Canada. 2013. Review of control and eradication activities in 2010 to 2012 targeting Smallmouth Bass in Miramichi Lake, New Brunswick. DFO Can. Sci. Advis. Sec. Sci. Resp. 2013/012. 1
- 30 Swanson, R.J. 1971. Progress report on Smelt eradication at Pasha Lake 1970. Unpublished report. 1
- 31 Dimond, P.E. Mandrak, N.E., and Brownson, B. 2010. Summary of the rapid response to round goby (*Neogobius melanostomus*) in Pepperlaw Brook with an evaluation of the national rapid response framework based on the Pepperlaw Brook experience. DFO Can. Sci. Advis. Sec. Res. Doc. 2010/036. 1
- 32 Britton, J.R., Davies, G.D., and Brazier, M. 2009. Eradication of the invasive *Pseudorasbora parva* results in increased growth and production of native fishes. Ecol. Freshwat. Fish. **18**(1):8-14. 1
- 33 Britton, J.R., Davies, G.D., and Brazier, M. 2010. Towards the successful control of the invasive *Pseudorasbora parva* in the UK. Biol. Inv. **12**(1):125-131. 1
- 34 Britton, J.R., Brazier, M., Davies, G.D., and Chare, S.I. 2008. Case studies on eradicating the Asiatic cyprinid *Pseudorasbora parva* from fishing lakes in England to prevent their riverine dispersal. Aquat. Conserv. **18**(6):867-876. 3
- 35 Ibbotson, A., and Klee, C. 2002. Impacts and subsequent control of an introduced predator: the case of pike, *Esox lucius*, in Chew Valley Lake. In Management and Ecology of Lake and Reservoir Fisheries. Edited by I.G. Cowx. Blackwell Science, Oxford. pp. 203-216. 1
- 36 Evangelista, C., Britton, R.J., and Cucherousset, J. 2015. Impacts of invasive fish removal through angling on population characteristics and juvenile growth rate. Ecol. Evol. **5**(11):2193-2202. 1
- 37 Caudron, A., and Champigneulle, A. 2011. Multiple electrofishing as a mitigate tool for removing nonnative Atlantic brown trout (*Salmo trutta* L.) threatening a native Mediterranean brown trout population. Eur. J. Wildlife. Res. **57**(3):575-583. 1
- 38 Cucherousset, J., Paillisson, J.M., and Carpentier, A. 2006. Is mass removal an efficient measure to regulate the North American catfish *Ameiurus melas* outside of its native range? J. Freshwat. Ecol. **21**(4):699-704. 1
- 39 Lozano-Vilano, M.D.L., Contreras-Balderas, A.J., and Garcia-Ramirez, M.E. 2006. Eradication of spotted jewelfish, *Hemichromis guttatus*, from Poza San Jose del Anteojo, Cuatro Cienegas Bolson, Coahuila, Mexico. Southwest. Nat. **51**(4):553-555. 1



- 40 Rowe, D.K., and Champion, P.D. 1994. Biomanipulation of plants and fish to restore Lake Parkinson: a case study and its implications. *In* Restoration of aquatic habitats. New Zealand Limnological Society 1993 Annual Conference, Wellington, New Zealand, 10-12 May 1993. *Edited by* K.J. Collier. Department of Conservation, New Zealand. pp. 53-65. 3
- 41 David, B. 2003. Eradication of koi carp from an enclosed pond in Houhora. Department of Conservation Internal Working Report. Department of Conservation, Hamilton (unpublished). 1
- 42 Closs, G.P., Ludgate, B., and Goldsmith, R.J. 2001. Controlling European perch (*Perca fluviatilis*): lessons from an experimental removal. *In* Proceedings of a workshop entitled "Managing invasive freshwater fish in New Zealand", Hamilton, New Zealand, 10-12 May 2001. *Hosted* Department of Conservation, New Zealand. pp. 37-48. 1
- 43 Neilson, K., Kelleher, R., Barnes, G., Speirs, D., and Kelly, J. 2004. Use of fine-mesh monofilament gill nets for the removal of rudd (*Scardinius erythrophthalmus*) from a small lake complex in Waikato, New Zealand. *New. Zeal. J. Mar. Fresh.* **38**(3):525-539. 1
- 44 Hicks, B.J., Hamilton, D.P., Ling, N., and Wood, S.A. 2007. Top down or bottom up? Feasibility of water clarity restoration in the lower Karori Reservoir by fish removal. CBER Contract Report 70. Karori Wildlife Sanctuary Trust. 1
- 45 Weyl, O.L.F., Barrow, S., Bellingan, T., Dalu, T., Ellender, B.R., Esler, K., Impson, D., Gouws, J., Jordaan, M., Villet, M., Wassermann, R.J., and Woodford, D.J. 2016. Monitoring of invertebrate and fish recovery following river rehabilitation using rotenone in the Rondegat River. Report to the Water Research Commission. No. 2261/1/16. 1
- 46 Ruiz-Navarro, A., Verdiell-Cubedo, D., Torralva, M., and Oliva-Paterna, F.J. 2013. Removal control of the highly invasive fish *Gambusia holbrooki* and effects on its population biology: learning by doing. *Wildl. Res.* **40**(1):82-89. 1
- 47 Smith, P.A., Leah, R.T., and Eaton, J.W. 1996. Removal of pikeperch (*Stizostedion lucioperca*) from a British Canal as a management technique to reduce impact on prey fish populations. *Ann. Zool. Fennici.* **33**:537-545. 1
- 48 Meffe, G.K. 1983. Attempted chemical renovation of an Arizona springbrook for management of the endangered Sonoran topminnow. *N. Am. J. Fish. Manag.* **3**(3):315-321. 1
- 49 Coggins, L.G. Jr. 2008. Active adaptive management for native fish conservation in the Grand Canyon: implementation and evaluation. Doctoral dissertation, University of Florida, Gainesville, FL. 3
- 50 Marks, J.C., Haden, G.A., O'Neill, M., and Pace, C. 2010. Effects of flow restoration and exotic species removal on recovery of native fish: lessons from a dam decommissioning. *Restoration. Ecol.* **18**(6):934-943. 2
- 51 Hill, J., and Cichra, C. 2005. Eradication of a reproducing population of convict cichlids, *Cichlasoma nigrofasciatum* (Cichlidae) in north-central Florida. *Florida Scientist.* **68**(2):65-74. 1
- 52 Koenig, M.K., Meyer, K.A., Kozfkay, J.R., DuPont, J.M., and Schrieffer, E.B. 2015. Evaluating the ability of Tiger Muskellunge to eradicate Brook Trout in Idaho Alpine Lakes. *N. Am. J. Fish. Manag.* **35**(4):659-670. 1

- 53 Aiken, M.A. 2014. The efficacy of small-scale removal of an invasive species (redbreast sunfish, *Lepomis auritus*) by electrofishing. M.Sc. thesis, Faculty of the Graduate School, Western Carolina University, Cullowhee, NC. 1
- 54 Buktenica, M.W., Hering, D.K., Girdner, S.F., Mahoney, B.D., and Rosenlund, B.D. 2013. Eradication of nonnative Brook Trout with electrofishing and antimycin-A and the response of a remnant Bull Trout population. N. Am. J. Fish. Manag. **33**(1):117-129. 1
- 55 Beamesderfer, R.C. 2000. Managing fish predators and competitors: deciding when intervention is effective and appropriate. Fisheries. **25**(6):18-23. 1
- 56 Trammel, M., Meisner, S., and Speas, D.W. 2004. Nonnative cyprinid removal in the lower Green and Colorado rivers, Utah. Utah Division of Wildlife Resources. Salt Lake City, UT. Publication #05-10. 2
- 57 Hoffman, R.L., Larson, G.L., and Samora, B. 2004. Responses of *Ambystoma gracile* to the removal of introduced nonnative fish from a mountain lake. J. Herpetol. **38**(4):578-585. 1
- 58 Thompson, P.D., and Rahel, F.J. 1996. Evaluation of depletion-removal electrofishing of brook trout in small Rocky Mountain streams. N. Am. J. Fish. Manag. **16**(2):332-339. 3
- 59 Moore, S.E., Larson, G.L., and Ridley, B. 1986. Population control of exotic rainbow trout in streams of a natural area park. Environ. Manage. **10**(2):215-219. 5
- 60 Shepard, B.B., Nelson, L.M., Taper, M.L., and Zale, A.V. 2014. Factors influencing successful eradication of nonnative brook trout from four small Rocky Mountain streams using electrofishing. N. Am. J. Fish. Manag. **34**(5):988-997. 4
- 61 Gresswell, R.E. 1991. Use of antimycin for removal of brook trout from a tributary of Yellowstone Lake. N. Am. J. Fish. Manag. **11**(1):83-90. 1
- 62 Firehammer, J.A., Vitale, A.J., and Hallock, S.A. 2009. Implementation of fisheries enhancement opportunities on the Coeur d'Alene Reservation. Coeur d'Alene Tribe Fish, Water, and Wildlife Program, Portland OR. 2007 Annual Report #P113336. 1
- 63 Carmona-Catot, G., Moyle, P.B., Aparicio, E., Crain, P.K., Thompson, L.C., and García-Berthou, E. 2010. Brook trout removal as a conservation tool to restore Eagle Lake rainbow trout. N. Am. J. Fish. Manag. **30**(5):1315-1323. 1
- 64 National Park Service (NPS). 2015. Bright Angel Creek Trout Reduction Project. Grand Canyon National Park's Fisheries program. Available from [www.nps.gov/grca/learn/nature/trout-reduction.htm](http://www.nps.gov/grca/learn/nature/trout-reduction.htm) [accessed 1 March 2017]. 2
- 65 Burdick, B.D. 2008. Removal of smallmouth bass and four other centrarchid fishes from the Upper Colorado and Lower Gunnison Rivers: 2004–2006. U.S. FWS Final Report prepared for the Upper Colorado River Endangered Fish Recovery Program. Recovery Program Project. 126. 5
- 66 Dunker, K.J., Sepulveda, A.J., Massengill, R.L., Olsen, J.B., Russ, O.L., Wenburg, J.K., and Antonovich, A. 2016. Potential of Environmental DNA to Evaluate Northern Pike (*Esox lucius*) Eradication Efforts: An Experimental Test and Case Study. PloS one, **11**(9):e0162277. 4
- 67 Finlayson B.J., Eilers, J.M., Huchko, H.A. 2014. Fate and Behaviour of rotenone in Diamond Lake, Oregon, USA following invasive tui chub eradication. Environ. Toxicol. Chem. **33**(7):1650-1655 1

- 68 Barrows, M. B. 1939. Elimination of yellow perch from a lake by use of derris root. *J. Wildl. Manage.* **3**(2):131-133. 1
- 69 MacNamara, R., Glover, D., Garvey, J., Bouska, W., and Irons, K. 2016. Bigheaded carps (*Hypophthalmichthys* spp.) at the edge of their invaded range: using hydroacoustics to assess population parameters and the efficacy of harvest as a control strategy in a large North American river. *Biol. Invasions.* **18**(11):3293-3307. 6
- 70 Scoppettone, G.G., Rissler, P.H., Shea, S.P., and Somer, W. 2012. Effect of Brook Trout removal from a spawning stream on an adfluvial population of Lahontan Cutthroat Trout. *N. Am. J. Fish. Manag.* **32**(3):586-596. 1
- 71 Lee, D.P. 2001. Northern pike control at Lake Davis, California. *In* Rotenone in fisheries: Are the rewards worth the risks? *Edited by* Richard L. Cailteux, Leo DeMong, Brian J. Finlayson, William Horton, William McClay, Rosalie A. Schnick, and Charlie Thompson. *Am. Fish. Soc. Symp.* pp. 55-61. 1
- 72 Cahoon, W.G. 1953. Commercial carp removal at Lake Mattamuskeet, North Carolina. *J. Wildl. Manage.* **17**(3):312-317. 1
- 73 Bajer, P.G., Chizinski, C.J., and Sorensen, P.W. 2011. Using the Judas technique to locate and remove wintertime aggregations of invasive common carp. *Fish. Manag. Ecol.* **18**(6):497-505. 3
- 74 Weidel, B.C., Josephson, D.C., and Kraft, C.E. 2007. Littoral fish community response to smallmouth bass removal from an Adirondack lake. *Trans. Am. Fish. Soc.* **136**(3):778-789. 1
- 75 Saunders, W.C., Budy, P., and Thiede, G.P. 2015. Demographic changes following mechanical removal of exotic brown trout in an Intermountain West (USA), high-elevation stream. *Ecol. Freshwat. Fish.* **24**(2):252-263. 2
- 76 Larson, G.L., Moore, S.E., and Lee, D.C. 1986. Angling and electrofishing for removing nonnative rainbow trout from a stream in a national park. *N. Am. J. Fish. Manag.* **6**(4):580-585. 1
- 77 Kulp, M.A., and Moore, S.E. 2000. Multiple electrofishing removals for eliminating rainbow trout in a small southern Appalachian stream. *N. Am. J. Fish. Manag.* **20**(1):259-266. 1
- 78 Knapp, R.A., Boiano, D.M., and Vredenburg, V.T. 2007. Removal of nonnative fish results in population expansion of a declining amphibian (mountain yellow-legged frog, *Rana muscosa*). *Biol. Cons.* **135**(1):11-20. 6
- 79 Knapp, R.A., and Matthews, K.R. 1998. Eradication of nonnative fish by gill netting from a small mountain lake in California. *Restoration. Ecol.* **6**(2):207-213. 2
- 80 Rinne, J.N., Minckley, W.L., and Hanson, J.N. 1981. Chemical treatment of Ord Creek, Apache County, Arizona, to re-establish Arizona trout. *Journal of the Arizona-Nevada Academy of Science.* **16**(3):74-78. 2
- 81 Meyer, K.A., Lamansky Jr, J.A., and Schill, D.J. 2006. Evaluation of an unsuccessful brook trout electrofishing removal project in a small Rocky Mountain stream. *N. Am. J. Fish. Manag.* **26**(4):849-860. 1
- 82 Moore, S.E., Kulp, M.A., Hammonds, J., and Rosenlund, B. 2005. Restoration of Sams Creek and an assessment of Brook Trout restoration methods, Great Smoky Mountains National Park. Water Resources Division, National Park Service, Department of the Interior. NPS/NRWRD/NRTR-2005/342. 1

83	Franssen, N.R., Davis, J.E., Ryden, D.W., and Gido, K.B. 2014. Fish community responses to mechanical removal of nonnative fishes in a large southwestern river. <i>Fisheries</i> . <b>39</b> (8):352-363.	4
84	Boogaard, M.A., Bills, T.D., Selgeby, J.H., and Johnson, D.A. 1996. Evaluation of piscicides for control of ruffe. <i>N. Am. J. Fish. Manag.</i> <b>16</b> (3):600-607.	2
85	Walston, L.J., and Mullin, S.J. 2007. Responses of a pond-breeding amphibian community to the experimental removal of predatory fish. <i>Am. Midl. Nat.</i> <b>157</b> (1):63-73.	3
86	Baker, G., Darby, N., and Williams, T. 2008. Bonneville Cutthroat Trout Restoration Project: Great Basin National Park. Department of the Interior, National Park Service. Natural Resources Program Center. NPS/NRPC/NRR - 2008/055.	5
87	Ward, A., Robinson, J., and Wilson, R.B. 2008. Management of a Cutthroat Trout predator to control Utah Chub in a high-use sport fishery. <i>Am. Fish. Soc. Symp.</i> 62:595-608.	1
88	Michaels, N.N. 2011. Biomanipulation of the largemouth bass <i>Micropterus salmoides</i> population to control invasive species and eutrophication at the Nature Conservancy's Emiquon Preserve. M.Sc. Thesis, Western Illinois University, Macomb, IL.	1
89	Lazur, A., Early, S., and Jacobs, J.M. 2006. Acute Toxicity of 5% Rotenone to Northern Snakeheads. <i>N. Am. J. Fish. Manag.</i> <b>26</b> (3):628-630.	1
90	Propst, D.L., Gido, K.B., Whitney, J.E., Gilbert, E.I., Pilger, T.J., Monié, A.M., Paroz, Y.M., Wick, J.M., Monzingo, J.A., and Myers, D.M. 2015. Efficacy of mechanically removing nonnative predators from a desert stream. <i>River. Res. Appl.</i> <b>31</b> (6):692-703.	4
91	Jolley, J.C., Willis, D.W., DeBates, T.J., and Graham, D.D. 2008. The effects of mechanically reducing northern pike density on the sport fish community of West Long Lake, Nebraska, USA. <i>Fish. Manag. Ecol.</i> <b>15</b> (4):251-258.	1
92	Finney, S.T., and Haines, G.B. 2008. Northern pike removal, smallmouth bass monitoring, and native fish monitoring in the Yampa River, Hayden to Craig Reach, 2004-2006. U.S. Fish and Wildlife Service, Colorado River Fish Project. Synthesis Report. Project No. 98b.	1
93	Hawkins, J., Walford, C., and Hill, A. 2009. Smallmouth bass control in the middle Yampa River, 2003–2007. Final Report to the Upper Colorado River Endangered Fish Recovery Program, Project No. 125.	2
94	Ertel, B.D., Heim, K.C., Arnold, J.L., Detjens, C.R., and Koel, T.M. 2017. Preservation of Native Cutthroat Trout in Northern Yellowstone. <i>Yellowstone Science</i> . <b>25</b> (1):35-41.	4
95	Bigelow, P.E., Doepke, P.D., Bertel, B.D., Guy, C.S., Syslo, J.M., and Koel, T.M. 2017. <i>Yellowstone Science</i> . <b>25</b> (1):53-59.	1

**Table A2.** Recommendations for future study components to improve evaluations of non-native fish removal methods.

Project element	Description	Impact on assessment	Recommendations
Before data	often before data are not reported or a single before period > 5 years prior to intervention is reported	limits correct interpretation of intervention effectiveness	1. report all years for which before data were actually collected (including presence immediately prior to treatment); 2. collect continuous years of before data (when appropriate) or try avoid gaps in time longer than 5 years prior to intervention; 3. seek out existing monitoring data to supplement current projects
After data	often ≤1 year of post-treatment monitoring being conducted	limits correct interpretation of intervention effectiveness and recovery of the ecosystem	1. collect multiple years of after data; 2. strive for continuous years of data collection; 3. seek out collaborations with scientists from other agencies, or local universities for opportunities to extend post-treatment monitoring when resources are limited
Outcome measure	often a qualitative outcome measure was used for comparator and/or intervention group (e.g., the presence of a non-native before intervention and the numbers removed after)	precludes quantitative assessment of intervention effectiveness (i.e., standard effect size calculations)	1. use quantitative outcome measures for both assessment periods (e.g., relative abundance/density both before and after)
Management objective	lack of explicit management objective(s) for the study	outcomes cannot be adequately compared against objectives for correct interpretation of intervention effectiveness	1. develop a clear statement of management objective(s) at the beginning of the project; 2. develop study designs with those specific target objective(s) in mind (e.g., use appropriate temporal scale for monitoring assessment periods)
Control site(s)	lack of control sites being incorporated into study designs	without comparison of control sites with treatment sites, there is no way to know whether apparent effects of removal interventions are in fact due to the intervention and not a confounding variable	1. locate and include suitable analogous control sites in close proximity within a study area

